

ALEXANDER LAMONT

COUTURE

COUTURE





ALEXANDER LAMONT

Alexander Lamont's designs are infused with vitality, soul and character; they evoke a journey of discovery. His celebrated hand-worked pieces communicate a refined and playful elegance and a quest for perfection.

Inspired by deep traditions of craftsmanship from East and West, Alexander's collections of furniture and lighting are an expression of his dedication to meticulous detail, beautiful materials and an aesthetic taste refined by a life lived between Asia and Europe.

At Alexander Lamont, our creations are made to fall in love with, to be treasured and touched and to bring to their owners a joyful communion with the great traditions of workshop excellence and a unique design sensibility.

Introducing CICADA

Cicada, featured in these pages, is Alexander Lamont's 2024 Spring collection; a journey into material, tone and colour inspired by nature and the legacies of craft. The cicada symbolizes the creative spirit of Alexander Lamont where contemporary designs are brought to life through the transformative energy of human hand and eye. Iconic designs are reborn in fresh new colours and tone-on-tone finishes: warm neutrals and rich natural shades, soft celadons and blues, iridescent ambers, shimmering ebony and hewn brass enliven each exquisite handcrafted piece.





		Co	llection Index			
goods						Screens &
a Low Cabinets	Page	20	Escada Bookcase	Page	70	Amulet Mirro
Cabinet	Page	46	Estribor Drinks Cabinets	Paae	12	Aquifer Mirro

	Collec	ction Index						
								Furniture Casegoods
Casegoods				Screens & Mirrors				Tables
Acadia Low Cabinets	Page 20	Escada Bookcase	Page 70	Amulet Mirrors	Page 264	Gemstone Mirrors	Page 266	
Agata Cabinet	Page 46	Estribor Drinks Cabinets	Page 12	Aquifer Mirror	Page 252	Lune Mirrors	Page 268	Seating
Amadeo Cabinets	Page 42	Howdah Nightstand	Page 64	Fillo Mirrors	Page 270	Tribute Mirrors	Page 254	Screens & Mirrors
Aurora Low Cabinet	Page 30	Hythe Tansu	Page 66	Flamengo Screens	Page 246	Volta Mirrors	Page 258	
Capanema Nightstand	Page 62	Ocean Armoires	Page 48					Lighting
Cicada Bar Cabinet	Page 40	Pontoon Nightstands	Page 52	Lighting				Information
Copan Credenzas	Page 24	Prism Sideboards	Page 34	Aloe Wall Sconces	Page 374	Labellum Wall Sconce	Page 396	
Dover Tansu	Page 68	Tijuca Nightstands	Page 56	Aphrodite Table & Bedside Lamps	Page 314	Lacuna Sconce	Page 392	
				Aquifer Table Lamp	Page 334	Lithe Uplight	Page 364	
Tables				Archer Sconces	Page 394	Lucio Floor Lamp	Page 318	
Alexandria Coffee Table	Page 134	Fougère Dining Table	Page 184	Basilica Floor Lamp	Page 316	Maluku Lamps	Page 282	
Alexandria Salon Table	Page 138	Isola Tables	Page 102	Canister Table Lamps	Page 292	Marquis Sconces	Page 388	
Alexandria Side Tables	Page 136	Kertas Console	Page 182	Canoas Sconces	Page 384	Mentawai Sconces	Page 380	
Amaranth Lamp Table	Page 166	Kumo Cocktail Tables	Page 84	Carapace Uplight	Page 366	Milonga Floor Lamp	Page 362	
Ammonite Side Tables	Page 146	Lapis Side Tables	Page 156	Castries Table Lamps	Page 336	Moon Lanterns	Page 328	
Angle Coffee Table	Page 142	Largo Coffee Tables	Page 114	Cicada Lanterns	Page 326	Moulin Floor Lamp	Page 360	
Atlas Side Table	Page 208	Lattice Tables	Page 126	Cornice Table Lamps	Page 350	Ogún Table Lamp	Page 306	
Block Arm Table	Page 160	Ledge Console Desk	Page 176	Cupola Ceiling Downlight	Page 398	Otto Table Lamps	Page 332	
Brancusi Spiral Table	Page 168	Malabar Spot Tables	Page 96	Cupola Ceiling Uplight	Page 398	Plume Lamps	Page 300	
Cable Side Table	Page 210	Marassa Coffee Tables	Page 144	Cupola Lamps	Page 304	Quilted Table Lamp	Page 330	
Cliff Console Desk	Page 180	Margot Side Tables	Page 194	Demi-Monde Floor Lamps	Page 288	Ruche Lantern	Page 324	
Corteza Console Tables	Page 170	Massif Coffee Table	Page 120	Drift Lamps	Page 274	Santo Lamps	Page 308	
Corteza Dining Tables	Page 74	Medina Coffee Table	Page 112	Folly Gesso Ceiling Lights	Page 402	Scarab Candle Sconce Tall	Page 406	
Damascus Coffee Tables	Page 130	Orpheus Console Table	Page 192	Folly Sconce	Page 386	Scarab Candle Sconce Wide	Page 408	
Drop Side Tables	Page 206	Ovum Spot Tables	Page 198	Fondre Table Lamp	Page 356	Serac Lamps	Page 296	
Eshú Coffee Table	Page 118	Pavé Tables	Page 106	Geo Table Lamps	Page 346	Stem Table Lamps	Page 352	
Estribor Side Tables	Page 90	Pontoon Cocktail Tables	Page 80	Globe Table Lamp	Page 358	Torta Lantern	Page 368	
Etched Twin Coffee Table	Page 186	Portico Side Tables	Page 100	Goya Torchere	Page 404	Totem Table Lamp	Page 340	
Etched Twin Console	Page 190	Quill Side Tables	Page 152	Hourglass Sconce	Page 390	Woven Orb Lanterns	Page 370	
Etched Twin Side Table	Page 188	Tourbillon Table	Page 140	Inlet Table Lamps	Page 342	Yemanyá Wall Sconce	Page 372	
Facet Console	Page 178	Turtle Coffee Table	Page 122	Isola Table Lamps	Page 310	York Lanterns	Page 320	
Fillo Long Tables	Page 162	Void Spot Table	Page 196	Isthmus Sconces	Page 376			
Fillo Round Tables	Page 164	Wishbone Side Tables	Page 200					and the second
Forge Coffee Table	Page 124							
				Product Information	Page 412			
Seating				Material Swatches	Page 439			
Fan Ottoman	Page 224	Mirador Slipper Chairs	Page 216					
Fan Tabouret	Page 226	Reel Stool	Page 236					
Galeria Daybed	Page 220	Rye Benches	Page 230					
, Hudson Stool	Page 234	Rye Stool	Page 228					
Japan Block Stool	Page 238	Wing Benches	Page 240					
	D 010	-						

When viewing images in this catalogue please note that the colours and tones vary in different light conditions and that the techniques and materials we use contain within them a degree of natural variation that lies at the heart of our artistic and craft ethos.

Page 212

Mirador Lounge Chairs

Casegoods





Estribor Drinks Cabinet | Ebony





Estribor Drinks Cabinet | Ebony

The Estribor drinks cabinet is a monumental yet gentle piece. Asymmetrical doors flow into each other with visual continuity and a gentle curve that invites the touch. The exterior is meticulously inlaid with straw marquetry in a staggered pattern that draws the eye around the piece. The Ebony cabinet features a tone-matched Black Oak top and warm mahogany interior. Sculptural bronzed hardware creates visual detailing and tactile pleasure.

W 50 D 21 ¹/₄ H 33 ¹/₄ in W 127 D 54 H 84.5 cm















Estribor Drinks Cabinet | Beechwood

A sculptural cabinet that has been skillfully bench-made and features asymmetrical doors that flow into each other, and beautiful tactile hardware. The exterior is meticulously inlaid with Beechwood straw marquetry in a staggered pattern that draws the eye around the piece. Matching the tone of the straw is an oak top and interior.

W 50	D 21 1/4	H 33 $^{1}/_{4}$ in
W 127	D 54	H 84.5 cm








Acadia Low Cabinet | Ebony Embers



Acadia Low Cabinet | Autumn Embers

A stunning, signature material created in Alexander's studio, Autumn Embers Straw is made with layers of straw marquetry in subtle dyed tones that are pressed and abraded to reveal deep layers and cross-currents of reflective light. Grey Ash brings a muted counterpoint and a golden bamboo interior completes the delicately crafted materials. Knife hinges and rod lock in patinated brass with custom cast feet and key. Back in Grey Ash. Now available also in Ebony Embers straw.

W 48 D 16 ⁷/₈ H 33 ¹/₂ in W 122 D 43 H 85 cm





Copan Credenza | Ivory over Ivory

Flowing lines made with immaculate crafstmanship. Deeply curving concave drawer fronts and rounded corners are covered with Ivory over Ivory shagreen in parallel lines on this wonderful credenza that is elegantly lifted by bronze legs and detailed with rock crystal handles. Silvery Koto wood is applied to the top and interior.

W 78 $^{1}/_{2}$ D 21 $^{1}/_{4}$ H 33 $^{1}/_{2}$ in W 199.5 D 54 H 85 cm

Copan Credenza | Natural Chocolate

An elegant sideboard designed by Brazillian Antonio da Motta for Alexander Lamont. The Copan Credenza is covered in Natural Chocolate shagreen parallel lines pattern with Koto wood in a soft silver tone on top, inside and at rear. Bronze legs and rock crystal handles.









26

W 78 $^{1}/_{2}$ D 21 $^{1}/_{4}$ H 33 $^{1}/_{2}$ in W 199.5 D 54 H 85 cm
















Aurora Low Cabinet

Eggshell columns fade to black lacquer and return, creating a cabinet that will reflect and animate any room. Meticulous workmanship and considerable time achieves a cabinet that evokes textures and light while expressing the finest skills and detailing Black Walnut exterior with gently rounded frame. Knife hinges and rod lock in patinated brass with custom cast feet and key. Back and interior in satin Walnut.

W 48 D 16 ⁷/₈ H 33 ¹/₂ in W 122 D 43 H 85 cm



Prism Sideboard | Natural

The Prism lights up in the sun creating an enigmatic play on its surface of mother-of-pearl and muted tones of straw marquetry.

W 66 ⁷/₈ D 20 ¹/₂ H 32 ⁵/₈ in W 170 D 52 H 83 cm






Prism Sideboard | Deep Blue







Prism Sideboards | Deep Blue


A serious yet delightful credenza that blends a myriad of materials into a functional and elegant whole. Both light and dark, raw and refined, this piece dazzles gently.


Mother-of-pearl, patinated copper, lustrous indigo and taupe straw marquetry are inlaid by hand over the front and sides of the cabinet. Custom made feet elevate the piece and matching handles give a sensuous tactility to the touch. The top is Smoked Eucalyptus and the interior is Figured Sycamore with adjustable shelves and generous soft closing drawers.

W 66 ⁷/₈ D 20 ¹/₂ H 32 ⁵/₈ in W 170 D 52 H 83 cm









Cicada Bar Cabinet

A whimsical drinks cabinet that exudes the spirit of the French Riviera in summer; shimmering waters, floating insects on the breeze and the sounds of jazz and laughter.

Iridescent panels of mica front the sleek drinks cabinet to compliment a cast bronze cicada handle. The LED-lit interior is lined with shimmering Figured Sycamore and houses a locking pull-table and adjustable shelves. The exterior is covered with rich tiger-stripe Smoked Eucalyptus. Raised on a base of cast bronze patina inspired by tied bamboo structures.

W 40 ³/₄ D 22 ¹/₂ H 57 ⁷/₈ in W 103.5 D 57 H 147 cm





Amadeo Cabinet | Celadon

Jade and celadon tones glisten and shine like the quiet waters of the paddy field. A light Amadeo cabinet with cool cast burnished brass elements and oak interior.



W 47 W119.5 D48.5 H168 cm



Amadeo Cabinet | Ebony

A tall cabinet covered in Ebony straw marquetry rings that ripple out from sculpted cast handles. The top edge and base are made from cast bronze in the texture of natural straws. The interior is finished in succulent lacquered dark Wenge.

W 47 D 19¹/8 H 66¹/8 in W 119.5 D 48.5 H 168 cm




Agata Cabinet

A dresser cabinet covered in a whirl of hand-dyed straw marquetry rings that ripple out from sculpted handles. Natural straw models were made and cast from bronze to make the base and top trim. The interior is finished in Wenge.

W 47 D 19¹/8 H 66¹/8 in W 119.5 D 48.5 H 168 cm









Ocean Armoire | Deep Coral Parchment

A tall cabinet in parchment and polished brass. "I wanted the octopus to emerge from the depths through a forest of light-scattered coral beneath the ocean. To achieve this effect I developed a way to apply coral patterns onto the dark parchment while retaining the natural organic quality of the goatskins." Interior lined with Ivory parchment.

W 27 ¹/₂ D 20 ¹/₂ H 72 ⁷/₈ in W 70 D 52 H 185 cm





Inspired by the idea of light beneath the ocean, coral patterns have been applied onto the parchment that envelops the exterior of the cabinet. The dark bronze octopus and feet contrast with the dramatically varied tone of the skins while the interior is lined with Ivory parchment.

W 27 ¹/₂ D 20 ¹/₂ H 72 ⁷/₈ in W 70 D 52 H 185 cm







Pontoon Nightstands

Thoughtfully arranged for bedside functionality, the Pontoon nightstand is a series of gently cascading volumes, including a drawer, that float between shagreen and oak veneer. Available in right or left orientations and also practical as a side or end table in a living context. A bronzed-edge channel on top allows for the elegant exit of wires. Designed by Alberto Velez for the Malabares collection.

W 31 D 23 ⁵/₈ H 23 in W 78.5 D 60 H 58.5 cm









Tijuca Nightstand | Burnished Metals

Straw marquetry in Burnished Metals tone curves around the elegant from of this nightstand designed by Antonio da Motta for Alexander Lamont.









Tijuca Nightstand | Deep Blue

Flowing soft lines and glowing dark surfaces suggest the Brazilian influences of this nightstand. Straw marquetry is edged with patinated brass while textured bronze handles and legs elevate the details.

W 34 $^{1}/_{2}$ D 21 $^{1}/_{4}$ H 27 in W 87.5 D 54 H 68.5 cm





Tijuca Nightstand | Ebony

Flowing soft lines and glowing dark surfaces suggest the Brazilian influences of this nightstand. Straw marquetry is edged with patinated brass while textured bronze handles and legs elevate the details.

W 34 $^{1}/_{2}\,$ D 21 $^{1}/_{4}\,$ H 27 $\,$ in W 87.5 D 54 H 68.5 cm







Capanema Nightstand

influences to the form.

Pale Natural Speckle shagreen covers this nightstand, that introduces a textured central bronze leg and handles. African Koto wood is a light linear complement that makes a beautiful bedside surface. Antonio da Motta designed the piece for Alexander Lamont, bringing Brazilian modernist

W 34 $^{1}/_{2}$ D 21 $^{5}/_{8}$ H 27 in W 87.5 D 54 H 68.5 cm



Howdah Nightstand


Strong yet soft. Lustrous contrasting materials make a bedroom piece that is both gentle and reassuring to touch.

The cast bronze feet and hardware are reminiscent of prehistoric stone axes with their worn soft contours. The exterior is entirely covered in richly grained Natural parchment. A parchment stand sits on the top that can be turned over to become a functional tray top. Grey Oak interior drawer lined with soft lie-de-vin nappa leather

W 24 ³/₈ D 17 ⁷/₈ H 25 ³/₈ in W 62 D 45.5 H 64.5 cm







Hythe Tansu

A surface of dappled Burnished Woven Straw lights up this chest-of-drawers in a special finish created in our studio. Layers of straw that have been carefully rubbed through create depth and reflection. Drawer handles in warm textured cast brass emerge from the surface. Soft-close Maple drawers are lined with ivory leather. Back in Maple.

W 36 D 18 ⁷/₈ H 33 ¹/₂ in W 91.5 D 48 H 85 cm





Dover Tansu

A chest of drawers encased in warm Grey Ash with drawer faces in Natural parchment that have been embossed to create dimension and play with the light. Cast and patinated brass handles and feet. Soft-close Maple drawers are lined with textured ivory leather.

W 36 D 18 ⁷/₈ H 33 ¹/₂ in W 91.5 D 48 H 85 cm





A bookcase that brings together three natural elements; wood, straw and brass, to form a striking shelf that emits light from within its straw marquetry interior. It is framed entirely



Escada Bookcase

Tables & Seating






Corteza Dining Table | Natural Speckle

A strong circle of French Oak with subtle inlaid pattern is raised on a shagreen-wrapped sculptural base with recessed surfaces in grooved wood and bronze to draw the eye and create a sense of flow.

H 29 $^{3/4}$ in H 75.5 cm







Corteza Dining Table | Natural Chocolate

A functional dining table raised on a finely detailed sculptural base lusciously wrapped in Natural Chocolate shagreen.

Ø 63 H 29 ³/₄ in Ø160 H75.5 cm

Pontoon Cocktail Table

Layers of honed natural shagreen float over austere French Oak forming a soft rectangular volume with split levels connected by tangent, flowing movement. Part of the Malabares collection, this piece embodies ideas of asymmetry and flow.









Kumo Cocktail Table | Ebony

Kumo is a soft flowing form with a vibrant geometric arrangement of dark or light-toned straw marquetry on the tabletop. The sculptural volume is raised on an Black Oak foot to create the sense of a floating surface.

W 32 ¹/₄ L 67 H 15 ¹/₈ in W 82 L 170 H 38.5 cm






Kumo Cocktail Table | Beechwood

Glowing natural Beechwood straw marquetry follows the asymmetrical 'floating' form with a vibrant contemporary 'weave' pattern.

W 32 ¹/₄ L 67 H 15 ¹/₈ in W 82 L 170 H 38.5 cm











Estribor Side Table | Beechwood

A stoic volume divided into alternate heights of cast, textured bronze, the Estribor Side table plays with a tangent surface dynamic of opening and curving faces applied with dark or light-toned straw marquetry.

W 13	L 28	H 21 1,	/4 in
W 33	L71	H 54	cm





Lustrous straw falls like rain around this flowing contemporary form.

W 13	L 28	H 21 1,	∕₄in
W 33	L71	H 54	cm



25.20



Malabar Spot Table | Natural Speckle

A confluence of geometry, sculpture and texture, the Malabar Spot table is a visually arresting element that presents cast bronze surfaces over an exquisitely crafted shagreen envelope.

W 12 1/4 L 12 1/4 H 19 1/2 in W 31 L 31 H 49.5 cm









Malabar Spot Table | Charcoal Grey

W 12¹/₄ L 12¹/₄ H 19¹/₂in W 31 L 31 H 49.5 cm





Portico Side Tables

The Portico's are delicious functional side tables bringing an accent of luxurious parchment to the living room or intimate spaces. Asymmetric architecture with legs that curve upwards and around the edges bring elegant lines to the duo - great together or solo.

Large	W 16 ³ /8	L 28	H 22	in
	W 41.5	L71	H 56	cm
Small	W 12 $^{1}/_{4}$	L 20 ⁷ /8	H 16 ¹ /2	in
	W 31	L53	H 42	ст





Isola Tables | Parchment

Ancient, organic, timeless natural parchment envelops Isola tables in these asymmetrical contemporary sculptures that double as side and spot tables.

Spot Table	W 8 ⁵ /8	L 8 ⁵ /8	H 22	in
	W 22	L 22	H 56	cm
Side Table	W 12	L16	H 17 ¹ /8	in
	W 30.5	L 40.5	H 43.5	cm










Sp

Isola Tables | Bronze

Isola spot and side tables are versatile pieces that bring the great contrasting materials of bronze and parchment together. Designed as subtly figurative, modernist sculptures, they meet and interact beautifully together. Lacquered parchment is full of raw natural variety while being extremely durable.

Spot Table	W 8 ⁵ /8	L 8 ⁵ /8	H 22	in
	W 22	L 22	H 56	ст
Side Table	W 12	L16	H 17 ⁻¹ /8	in
	W 30.5	L 40.5	H 43.5	ст







Pavé Tables | Burnished Brass





Pavé Tables | Mica

Fractured, glistening mineral shards combine to create the earth-tone mica surfaces on the Pavé tables. Raw, textured cast brass creates the impression that these Pave tables are hewn from the molten earth.

Tall	Ø 25 ⁵ /8	H 24 ³ / ₈ in
	Ø 65	H62 cm
Small	Ø 23 ⁵ /8	H 20 $^{1}/_{2}$ in
	Ø 60	H 52 cm
Low	Ø 27 1/2	H 17 ³ /8 in
	Ø 70	H44 cm







Pavé Tables | Shagreen

that work beautifully together or apart. Cast, rubbed and and glowing outside, raise tops edged with polished brass shagreen inlaid with triangles of White Eggshell.

Ø 25 ⁵ /8	H 24 ³ /8 in
Ø 65	H62 cm
Ø 23 ⁵ /8	H 20 $^{1}/_{2}$ in
Ø 60	H 52 cm
Ø 27 1/2	H 17 ³ /8 in
Ø 70	H 44 cm



Medina Coffee Table

Natural parchment panels are separated by inlaid bronze lines creating a minimal shield-like table with a fine profile. Raised on strong curving bronze feet.

W 37 L 57 ¹/8 H 13 ³/8 in W 94 L 145 H 34 cm

Largo Coffee Table | Natural Parchment

Bronze in linear elegance lifts and envelops the Natural parchment paneled top. Parchment colour and tone vary beautifully with every skin.

W 57⁷/₈ L 57⁷/₈ H 15 in W 147 L 147 H 38 cr





Largo Coffee Table | Pepper Grey Parchment

Panels of Pepper Grey goatskin parchment, full of natural character and strength, are lifted by a linear bronze structure to create a wonderful moody coffee table.

W 57⁷/₈ L 57⁷/₈ H 15 in W 147 L 147 H 38 cm





Hewn legs cast in lost wax bronze support a dramatically elegant top. The straw marquetry is dyed by hand in our own workshops to five subtle tones of Burnt Coral before being inlaid in a sunburst pattern. Designed by Antonio da Motta for Alexander Lamont, the inspiration draws from Yoruba ideas of power and belief.



Eshú Coffee Table



Massif Coffee Table

Powerful bronze legs clasp and lift a top of muted, unpolished Natural Speckle shagreen.

W 27 $^{1}/_{2}$ L 58 $^{1}/_{8}$ H 16 $\,$ in W 70 L 147.5 H 40.5 cm





Turtle Coffee Table

Dorsal shapes, sculpted base and a rawhide surface create an organic and flowing maritime energy.

Slender black bronze patinated fins support an oval ring and table surface 'carapace' of hand-shaped Natural parchment.

W 39 $^{3}/_{8}$ L 55 $^{1}/_{8}$ H 14 $\,$ in W 100 L 140 H 35.5 cm

Forge Coffee Table

Forge is a contemporary, modernist low table in raw natural shagreen; perhaps the most enigmatic and tactile decorative material. It has been braced by an abstract bronze element that brings great strength and luscious contrast. Below, the sculptural legs lift the top with a similar abstract structure.

W 29 L 56 H 14 ⁵/8 in W 73.5 L 142 H 37 cm







Lattice Tables

Lattice console and side tables are minimalist, relaxed designs. Carved bronze legs reflect the light while the table surfaces are covered with a lacquer-rubbed surface developed in Alexander's studio.

Console	$W 14^{-1}/_{2}$	L 67 ³ /8	H 31 ¹ /2 in
	W 37	L171	H 80 cm
Side Table	W 18 1/8	L 23 1/4	H 23 ⁷ /8 in
	W 46	L 59	H 60.5 cm





A low table raised on simple textured bronze legs. The top has a curved profile borrowed from Japanese tables and a surface of Natural Distress shagreen panels inlaid in parallel lines.

W 36 L 60 H 13 ⁵/8 in W 91.5 L 152.5 H 34.5 cm







Damascus Coffee Table | Natural Speckle

W 36 L 60 H 13 ⁵/8 in W 91.5 L 152.5 H 34.5 cm



Alexandria Coffee Table

A coffee table of formal structure, with a uniquely pale rubbed surface of ivory shagreen lacquered white and framed by polished brass.

 $\begin{array}{cccc} W & 32 & {}^1\!/_8 & L & 50 & H & 15 & {}^3\!/_4 & in \\ W & 81.5 & L & 127 & H & 40 & cm \end{array}$







'ewter *l*'

Alexandria Side Tables

Lamp tables made with natural mica tops in Deep Amber or Pewter tones. Legs in Black Oak and cast polished brass.

W 23 L 23 H 22 in W 58.5 L 58.5 H 56 cm






Alexandria Salon Table

Octagonal dark legs and tapering polished brass feet lend an architectural aspect to this table. The top is made from cast bronze shagreen-textured tiles.

W 17⁷/₈ L 23 H 22 in W 45.5 L 58.5 H 56 cm



Tourbillon Table

Tonally contrasting shagreen meticulously inlaid in a linear pattern. Feet in patinated brass.

W 27¹/₂ L 65 H 15 in W 70 L 165 H 38 cm







Angle Coffee Table

Pure lines and raw textures create a table of chic purity. Bronze patina legs support a field of Natural Chocolate shagreen.

W 35 ⁷/₈ L 59 ¹/₂ H 14 ⁵/₈ in W 91 L 151 H 37 cm

Marassa Coffee Tables

Irregular sheets of natural parchment, full of tonal variation, are laid over an asymmetrical slab and lacquered. The tables are lifted by five deeply textured bronze legs. A Black Marble oval rests on the top as a sculptural accent and 'tray'. The table also works beautifully when two are placed beside each other; skins and form reflecting with elegant imperfection.

 $\begin{array}{cccc} W & 21 & {}^{5}/{}^{8} & L & 72 & H & 13 & {}^{3}/{}^{4} \text{ in} \\ W & 55 & L & 183 & H & 35 & cm \\ \end{array}$




-

Ammonite Side Tables | Horn

Polished buffalo horn creates a lustrous, shimmering surface for the Ammonite Side tables - jewel-like accents that are durable yet tonally minimal.

Tall	Ø 19 ³ /4	H 26	in
	Ø 50	H 66	cm
Low	Ø 19 ³ /4	H 20 ⁷ /8	in
	Ø 50	H 53	cm





Ammonite Side Tables | White Eggshell

Eggshell - an unexpected surface on these Ammonite tables. Moonlike, they nest in pale-palette interiors. Legs in white bronze.

1

Tall Ø 19 ³/4 H 26 in Ø 50 H 66 cm Low Ø 19 ³/4 H 20 ⁷/8 in Ø 50 H 53 cm





Ammonite Side Tables Lacquered Eggshell

Lacquered Eggshell in gentle rings creates reflection and lustre, recalling a time when meticulous handworked detail and decoration was everything. Edged in dark brass and raised on cast legs with faceted feet.

Tall	Ø 19 $^{3}/_{4}$	H 26	in
	Ø 50	H 66	ст
Low	Ø 19 $^{3}/_{4}$	H 20 ⁷ /8	in
	Ø 50	H 53	cm







Quill Side Tables | Onyx Marble

Onyx marble, full of unexpected inclusions, is honed to create a surface of character and sophistication surrounded by a generous irregular bronze frame. Tapering textured legs rise and swell as the tables interact.

Tall	W 20 $^{1}/_{2}$	L 22 ⁵ /8	H 21	in
	W 52	L 57.5	H 53.5	cm
Low	W 24 ³ /8	L 26 ⁵ /8	H 18 1/4	in
	W 62	L 67.5	H 46.5	cm










Quill Side Tables | Black Marble

Cast sculpted fins support the hand-honed black stone top that reflects the light like water.

Tall W 20 $^{1}/_{2}$ L 22 $^{5}/_{8}$ H 21 in W 52 L 57.5 H 53.5 cm W 24 $^{3}/_{8}$ L 26 $^{5}/_{8}$ H 18 $^{1}/_{4}$ in Low W 62 L 67.5 H 46.5 cm







Lapis Side Tables | Blue

Black patina bronze legs in our signature straw-textured finish support long cabochons of semi-precious blue tones made from strong natural lacquer.

Large	W 10 ³ /8	L 25 ⁵ /8	H 16	in
	W 26.5	L 65	H 40.5	cm
Small	W 10 ³ /8	L 15 ³ /4	H 12 ¹ /4	in
	W 26.5	L 40	H 31	cm



Lapis Side Tables | Ivory

Our signature straw-textured legs raise long cabochons of Ivory lacquer. Bronze legs are available in either dark patina or burnished brass.





Block Arm Table

An elegant side table between or aside seating. Bronze with a butcher's block top surface.

W 9 5/8 L 30 7/8 H 26 3/8 in W 24.5 L 78.5 H 67 cm



Fillo Long Tables

Inspired by Monet's mirror pond, water-lillies float on meandering stems. The cast bronze is available in richly patinated dark bronze or in Silvered Bronze.

W 24 L 47 ¹/₄ H 17 ¹/₈ in W 61 L 120 H 43.5 cm









Fillo Round Tables

Silvered lilypads floating on stems form a pair of whimsical side tables.

Tall	$W 14^{-1}/8$	L 1 5 ¹ /8	H 15 ³ /4	in
	W 36	L38.5	H 40	ст
Low	W 15	L 15 ¹ /8	H 13 ³ /4	in
	W 38	L38.5	H 35	cm



Amaranth Lamp Table

"I sculpted the base in wax many times searching for an elegant way to offset legs and arms that are darkly patinated to black bronze tones." The turned-out feet are inspired by the Chinese 'leopard foot' tables, while the arms support top in Antique Ivory Gesso finish; a burnished and hand-cracked ivory surface made with gesso.

Ø 27 ¹/₂ H 27 ³/₈ in Ø 70 H 69.5 cm






Brancusi Spiral Table

Inspired by the famous sculptor's work, this side table in darkly patinated bronze has clean elegant lines and a smooth spiral top surface.

 \emptyset 19 ⁵/8 H 21 ⁷/8 in \emptyset 50 H 55.5 cm







Corteza Console Table | Natural Distress

Elegant from all sides, Corteza explores notions of materiality and structure through Alexander Lamont's celebrated surfaces. Carved bronze concave pillars that echo the lines of rye straw, support a flowing volume of shagreen.







Corteza Console Table | Natural Speckle

Shown in natural speckle shagreen, the Corteza console plays with asymmetry through sculptural and structural elements. Corteza is Spanish for bark - concave grooved legs giving a sense of this enveloping vital natural surface.

W 15 ³/4 L 59 H 32 ¹/2 in W 40 L 150 H 82.5 cm





Ledge Console Desk

A bijou desk or console table with hand-carved shoulders, and a single drawer lined in Maple. Natural Distress shagreen covers the entire piece creating a wonderful texture and tone. Bronze feet.


W 18⁷/₈ L 46⁷/₈ H 29³/₄ in W 48 L 119 H 75.5 cm



Facet Console

The Facet Console was born from the idea of a table made from paper and the strength and architecture created by tapering lines and folds. The feet are bronze.









Cliff Console Desk

An iconic form has been up-dated with the subtle combination of Natural parchment panels and Natural Speckle shagreen drawer and back panels. Patinated solid brass feet.

W 38 L 130 H 75 cm





Kertas Console

A console table that was inspired by origami. The folded lines enter the volume of the console giving rise to striking angles, corners and light. Raw shagreen in Natural Distress tone wonderfully enhances the contemporary architectural



246 336 6 44

*

THE REPORT OF THE REAL PROPERTY AND A DESCRIPTION OF THE

Fougère Dining Table

Strong bronze tusk legs support a scalloped table top covered with fully lacquered Natural Chocolate shagreen.



Etched Twin Coffee Table

Origami folded forms. Raw elegant monotone etched steel tables.

W 35 ¹ /2	L 47 1/4	H 16 ¹ /2 in
W 90	L 120	H38 cm





Etched Twin Side Table

Origami folded forms. Raw elegant monotone etched steel tables.

W 15 ³ /4	L 27	H 22	in
W 40	L 68.5	H 56	cm





Etched Twin Console

Two forms interract together. Etched steel gives durability and a distressed monochrome sculptural aspect. Surfaces vary due to the hand-applied nature of the etching process.

W 13 $^{3}/_{8}$ L 55 $^{1}/_{8}$ H 31 $^{7}/_{8}$ in W 34 L 140 H 81 cm





Orpheus Console Table

The Orpheus Console table is patterned with a dance of eggshell triangles inlaid into black lacquer. Six sinuous lost-wax bronze legs stretch beneath with bronze caps on the top surface. Bronze also finishes the table ends.

> L62⁵/8 H31⁷/8in 5 L159 H81 cm



Margot Side Tables

Elegant spot tables with sculpted legs in dark bronze pating and tops in parchment, shagreen or Red Moon Lacquer.

Ø4¹/ଃH21¹/₄in Ø36 H54 cm





See.

A textured bronze sculpture serves as a simple drinks table.

W 7 ⁷/8 L 10 ³/8 H 24 ³/8 in W 20 L 26.5 <u>H 62 cm</u>

a state









Any great drinks table should have beautiful sensuous legs and a top that mystifies and asks to be touched.

Cool black bronze lines lift a top that is made from parchment hand-dyed in natural indigo with a complex shibori pattern.

Ø 18⁷/8 H 26¹/8 in Ø 48 H 66.5 cm







Wishbone Side Table

Bone-white Wishbone table in white bronze and parchment.

Ø 18 ⁷/8 H 26 ¹/8 in Ø 48 H 66.5 cm



Wishbone Side Table Pepper Grey Parchment

The elegant loops of the Wishbone table in an austere dark palette. Dark parchment on bronzed cast legs.

Ø 18 ⁷/₈ H 26 ¹/₈ in Ø 48 H 66.5 cm





Drop Side Tables

pair of jewel·like side tables with tops of Beechwood aw marquetry raised on bronze patina legs.

ll	W 14 ⁵ /8	L 25	H 25 ³ /4 in
	W 37	L63.5	H65.5 cm
W	W 14 5/8	L 25	H 20 1/8 in
	W 37	L63.5	H51 cm





Atlas Side Table



Cable Side Table

Inspired by the reflection of water, an undulating, gently worn bronze disc is lifted by a narrowing coil of rope to create a timeless, intriguing drinks table.

Ø 15 ¹/₂ H 21 ⁷/₈ in Ø 39.5 H 55.5 cm







Mirador Lounge Chair

Mirador armchairs are designed for Alexander Lamont by Brazilian designer Antonio da Motta. The seats are lifted by a flowing bronze line that glides beneath and around the chairs in a seductive form. Parchment armrests bring an unexpected luxurious natural element. The upholstery uses eight-way, hand-tied springs providing a very comfortable seat that maintains its shape. Available in Espresso woven fabric with bronze patina and Cocoa parchment, or Ecru woven fabric with patinated brass and Café au Lait parchment.

W 34 ¹/₄ D 34 H 32 ¹/₄ in W 87 D 86.5 H 82 cm







Mirador Slipper Chair

Mirador Slipper chairs have a whimsically chic bronze structure that elevates the strong and comfortable hand-tied Midnight blue velvet or Espresso woven fabric with bronze

D	34	Н3	2 1/4	in
D	86.5	Η8	2	cm



Galeria Daybed

Galeria by Antonio da Motta is an architectural, versatile and luxuriously upholstered daybed. It brings a contemporary functional form, accented with elegant details, to living or bedroom spaces. Hand-tied and sprung, the seat is comfortable, minimal and keeps its form beautifully. The upholstery sits on a raw shagreen platform that is raised by sculpted bronze legs, while semi-precious stone buttons hold the cushions in place.

W 72 D 35 ¹/₄ H 24 ¹/₄ in W 183 D 89.5 H 61.5 cm








Black Marble

Calcite Natural











Fan Ottoman

A round seat of haunting beauty (and real comfort) that catches the light and the myriad forms of fan coral. Gorgeous around a sofa, or near a window, allowing one to sit in the direction desired.

Ø 36 ⁵/₈ H 19 ³/₄ in Ø 93 H 50 cm





Fan Tabouret

Fan corals are whispy, shimmering natural forms. We use the lines of coral to create a light bronze stool that is comfortable to sit on and striking to behold.

W 19³/₄ D 11³/₄ H 17³/₄ in W 50 D 30 H 45 cm





Rye straw was used to make tapering structural forms and then cast, rubbed and polished to create an alluring base. Ecru woven fabric covers the comfortable and inviting seat.



Rye Benches | Bronze Patina

Two sleek benches are raised on slender textured legs cast from bundles of rye-straw and finished in black patina. A subtle lip protrudes creating finish and tactile pleasure. Camel woven fabric.

Small W 24 ⁵/₈ D 15 ¹/₈ H 18 ¹/₈ in W 62.5 D 38.5 H 46 cm Long W 44 ¹/₄ D 15 ¹/₈ H 18 ¹/₈ in W 112.5 D 38.5 H 46 cm





Rye Benches | Burnished Brass

Sculpted and alluring lines of rye straw are cast, rubbed and polished to reveal their glowing contrast. A handsome bench that is comfortable and inviting. Camel woven fabric.

Small	W 24 ⁵ /8	D 15 1/8	H 18 ¹ /8 in
	W 62.5	D 38.5	H46 cm
Long	$W 44^{-1}/_{4}$	D 15 ¹ /8	H 18 ¹ /8 in
	W 112.5	D 38.5	H 46 cm



Hudson Stool

Inspired by a bracelet, this stool is made from dancing and contrasting black and polished steel that interplay and strengthen the piece. The top is covered with handstitched natural nappa leather in a subtle lie-de-vin color.

 \emptyset 16 H 17⁷/8 in \emptyset 40.5 H 45.5 cm







Reel Stool

There is an industrial sensuousness to this stool; something between a roller and a corset. The tiny panels of shagreen give a sense of movement and pattern that is topped and bottomed with rich slabs of softly bulbous cast aluminium.

Ø 15 ³/4 H 17 ³/4 in Ø 40 H 45 cm






Japan Block Stool

Cast bronze block with honed surface and corners.

 $\begin{array}{c} W \ 13 \ {}^{3}{}^{\prime}{}_{4} \ D \ 13 \ {}^{3}{}^{\prime}{}_{4} \ H \ 17 \ {}^{1}{}^{\prime}{}_{2} \ in \\ W \ 35 \qquad D \ 35 \qquad H \ 44.5 \quad cm \end{array}$







Wing Bench


A piece of sculpture to sit upon. Distressed and generous with sinuous structural lines. A gentle lip protrudes to support the seat cushion. Woven jacquard fabric finishes the top. The bronze patinated surface has a gently worn finish that comes forth when observed.

 $\begin{array}{c} W \ 36 \ {}^3/{}_8 \ D \ 14 \ {}^3/{}_4 \ H \ 18 \ {}^7/{}_8 \ in \\ W \ 92.5 \ D \ 37.5 \ H \ 48 \ cm \end{array}$





Long fluid limbs of textured bronze lift a detailed frame and comfortable upholstered seat.



Wing Bench | Long

Screens & Mirrors






Flamengo Screen | Silvered Straw

Voluptuous curving screen covered with Silvered straw marquetry that echoes the joyous pavements of Rio. Designed by Antonio da Motta for Alexander Lamont.

W 69 ¹/₄ H 74 D l ⁵/₈ in W 176 H 188 D 4 cm



W176 H188 D4 cm







Flamengo Screen | Ebony

Ebony straw marquetry and Wenge veneer.

W 69 ¹/₄ H 74 D l ⁵/₈ in W 176 H 188 D 4 cm







Aquifer Mirror

Aquiter is a modernist wall sculpture and mirror. Asymmetrical parchment elements rise and fall to create a bracelet-surround accented with bronze cuffs. It has both a casual yet artistic presence in any room.



Tribute Mirror | Pewter

Tribute has a mica frame that shimmers behind bronze leaves and a 'floating' mirror. Ancient, like a Mayan headress, the mirror creates a sensual accent that varies in different light conditions. Available in Deep Amber mica with pale bronze leaves or Pewter mica with dark bronze leaves.

W 31 ¹/₈ H 37 ³/₄ D 2 ³/₈ in W 79 H 96 D 6 cm





Tribute Mirror | Deep Amber





W 31 $^{1}/_{8}$ H 37 $^{3}/_{4}$ D 2 $^{3}/_{8}$ in W 79 H 96 D 6 cm



Volta Mirror | Burnt Coral Ombré

Hand-selected straw in a spectrum of natural colours pulses around this elegant mirror frame in ombré tones.

W 39 ³/₈ H 39 ³/₈ D 2 in W 100 H 100 D 5 cm





Volta Mirror | Natural Speckle

Two natural tones of shagreen lie side by side separated by patinated brass lines to create an elegantly composed mirror frame.

W 39³/₈ H 39³/₈ D 2 in W 100 H 100 D 5 cm





Volta Mirror | Daybreak Ombré

Hand-selected straw in a spectrum of natural colours pulses around this elegant mirror frame in ombré tones.

W 39 ³/₈ H 39 ³/₈ D 2 in W 100 H 100 D 5 cm








A Sci of pa

Amulet Mirrors

Sculpted facets draw and attract the light while amulets of sunburst straw in ombre tones adorn the warmly patinated cast mirrors.

Round	W 28 ¹ /8	H 28 ¹ /8	D 1 ³ /8 in
	W 71.5	H71.5	D3.5 cm
Rectangle	$W 19^{-1}/_{2}$	H 43 ⁷ /8	D 1 ⁵ /8 in
	W 49.5	H 111.5	D4 cm



Gemstone Mirrors

The Gemstone Mirror takes jewel-like colours and the reflective beauty of natural straw and applies it in a faceted pattern. The mirrors are framed by thick warmly patinated brass. Available in Burnished Metals Straw or Aqua Straw.

W 34 ⁷/₈ H 34 ⁷/₈ D 1 ⁵/₈ in W 88.5 H 88.5 D 4 cm





Lune Mirrors

A gorgeous trio of cast bronze mirrors combining a corroded texture with precious metal details.

Small	Ø 10 ⁷ /8	D 1 ³ /4 in	
	Ø 27.5	D 4.5	cm
Medium	Ø 15	D 2	in
	Ø 38	D 5	cm
Large	Ø 20 $^{1}/_{2}$	D 2 3/4	⊧in
	Ø 52	D 7	ст





Fillo Mirror

Monet's mirror. Water-lillies are cast in bronze and patinated in rich earth tones

W 41 ¹/₂ H 49 D 1 ¹/₈ in W 105.5 H 124.5 D 3 cm



Lighting











Drift Floor Lamp | Beechwood

The Drift floor lamp is an ascending composition of shifting volumes enhanced by the flowing nature of straw marquetry in dark, light or custom tones. Cast bronze elements - a tiny ledge; a carved foot - adorn the intriguing lines.

Ø 19¹/₄ H 62 in Ø 49 H 157.5 cm Dr str de

Drift Table Lamp | Beechwood

Drift offers sculptural volume enhanced by reflective straw marquetry surfaces and meticulous bronze details.







Drift Table Lamp | Ebony

Ø 16 ¹/8 H 25 ³/8 in Ø 41 H 64.5 cm





Drift Floor Lamp | Ebony

 \emptyset 19 ¹/₄ H 62 in \emptyset 49 H 157.5 cm



Maluku Floor Lamp Azur Parchment

"A man without colour in his life is like a day without the sun" - African proverb.

Natural materials are hand-dyed in our workshops to keep the character and grain while creating warm, elegant notes of colour for interiors.



Maluku Table Lamp | Leaf Green Parchment








Maluku Table Lamp | Pepper Grey Parchment

Maluku Lamps | Natural Parchment

Inspired by the island drums of the South Seas, alluring cones of Natural parchment are finished and detailed with dark patinated brass. Shade in linen.

Table Lamp Ø 18 ¹/8 H 29 ³/8 in Ø 46 cm H 74.5 cm Floor Lamp Ø 18 ¹/8 H 61 in Ø 46 cm H 155 cm








Demi-Monde Floor Lamps

The Demi-Monde is raised on a cast bronze base that elegantly flushes with the tapering column of Natural Speckle shagreen split by a bronze channel. The top gracefully curves up to a double-head bulb. Linen shade.

Ø 19 ³/₄ H 60 ¹/₄ in Ø 50 H 153 cm







Left : Natural Speckle / Lacquered Natural Brass Right : Natural Chocolate



Canister Table Lamp | Natural Speckle


Large natural shagreen skins wrap this lamp base along its curved spines, exposing the delicious nature of the material in a modern form that is split along a dark cast patinated void.



Canister Table Lamp | Natural Chocolate

Dark bronze and Natural Chocolate shagreen offer a rich, tone-on-tone alternative in this classic design.

 \emptyset 19 ³/₄ H 29 ¹/₂ in \emptyset 50 H 75 cm







Serac Lamps | Natural Speckle



Serac Lamps | Natural Distress

The contemporary, stepped Serac table and floor lamps in Natural Distress shagreen that contrasts elegantly with the dark bronze - alternatives to the Natural Chocolate shagreen versions.

Table Lamp	C	
Ø 15 ³/4	H 28	¹ /4 ir
Ø 40	H 72	С

or Lamp 19 ³/4 H 65 ¹/2 in 50 H 166 5 cm



Plume Lamps | Dusk Ombré

Plume lamps that have a reduced contrasting ombré palette perfect for interiors that call for a 'monotone' sensibility.

Table Lamp	Floor Lamp
Ø 15 $^{3}/_{4}$ H 28 $^{3}/_{4}$ in	Ø 18 ¹ /8 H 65 ¹ /8 in
Ø40 H73 cm	Ø 46 H 165.5 cm







Plume Lamps | Natural Ombré

Straw marquetry hand-dyed in ebony to pale has been inlaid to create an ombre feathered pattern in smokey tones. The lamp rests on a bronze base.

Table Lamp	Floor Lamp
Ø 15 $^{3}/_{4}$ H 28 $^{3}/_{4}$ in	Ø 18 ¹ /8 H 65 ¹ /8 in
Ø40 H73 cm	Ø46 H165.5 cm



Cupola Lamps

Hand-ground and polished cast brass domes entirely covered in White Eggshell emit a hauntingly beautiful ring of light from both table and floor versions. Lamps are supported on tapering cast bronze stands.

Table Lamp Ø 12³/4 Н 19⁷/8 Ø 32 5 Н 50 5

or Lamp 18 ¹/4 D 12 ³/4 H 66 ¹/8 in 46.5 D 32.5 H 168 cm





Ogún Table Lamp

A tall translucent stone vase sits on a bronze studded base creating a dramatic, natural lighting element. Antonio da Motta was inspired by African textures and mythology in designing these lamps.

Ø 9 H 24 in Ø 23 H 61 cm



Santo Lamps

The sublime texture of muted unpolished shagreen is most alluring when the form is simple yet strong. Linen shade.

Table Lamp	C		
Ø 15 ³ /4	H 30	¹ /8	in
Ø 40	H 76	.5	cn

Floor Lamp Ø 18 ¹/8 H 65 ¹/8 in Ø 46 H 165.5 cm









Isola Table Lamp | Parchment

The tonally simple interior calls for elements that are quiet and characterful. Natural parchment blocks sit askew contemporary, sculptural and powerful.

Ø 19 ³/₄ H 26 ⁵/₈ in Ø 50 H 67.5 cm



Isola Table Lamp | Bronze

Isola is a whimsical yet elemental meeting of form and materials. The dark and light elements dance in a monumental yin and yang of raw parchment and fire-patinated dark bronze. The two halves are designed to sit slightly askew, with an intriguing overlay where they almost touch.

Ø 19 ³/₄ H 26 ⁵/₈ in Ø 50 H 67.5 cm



Aphrodite Table & Bedside Lamps

In ancient sculpture, an acrolith is a figure made of two materials – one simple and one precious. In these large and small voluptuous lamps, a bronze base supports a top of ivory-toned Natural Speckle shagreen.

Bedside Lamp Ø 11 ⁵/8 H 15 ¹/8 Ø 20 5 H 38 5

ble Lamp 19 ³/4 H 26 ³/8 in 50 H 67 cm



1.1







Basilica Floor Lamp

A black bronze tapering tower is completed with handshaped parchment blocks creating a unique and striking light. Inspired by the acrolith sculptures of ancient Greece that combined two rare materials.

Ø 23 ⁵/8 H 68 ⁷/8 in Ø 60 H 175 cm





Lucio Floor Lamp

Three tapering pillars of subtly textured bronze rise and support a hand-blown glass octagon shade in White Jade.

Ø 14 ⁵/₈ H 66 ¹/₈ in Ø 37 H 168 cm





York Lantern | Bronze Patina

The York lantern in dark bronze patina creates a very different mood in highlighting the unique graphic composition of a most beautiful poem.

W 8 ⁷/₈ D 8 ⁷/₈ H 14 ³/₄ in W 22.5 D 22.5 H 37.5 cm





York Lantern | Polished Brass

A lantern that glows with words. The text of a poem by W.H. Auden forms the literal structure of this lantern cast in brass. 'The More Loving One' is a poem that is poignantly positive and personal in making the choice to love others, whether or not that love is reciprocated.

 $\begin{array}{cccc} W \ 8 \ ^{7}\!/_{8} & D \ 8 \ ^{7}\!/_{8} & H \ 14 \ ^{3}\!/_{4} \ in \\ W \ 22.5 & D \ 22.5 & H \ 37.5 & cm \end{array}$



Ruche Lantern

This deeply-gouged bronze lantern creates a sculpture drama of light, texture and shadow.

W 8 ¹/8 D 8 ¹/8 H 12 ³/4 in W 20.5 D 20.5 H 32.5 cm











Cicada Lanterns

Timelessly sophisticated lamps in tall (electrified) and low (candle) sizes. These octagonal lanterns are made from Peking glass, also known as 'jade-cut' glass due to the time-consuming manual-polishing process. The base and top are bronze with a dark patina.

 Candle
 Electrified

 W 7 1/2
 D 7 1/2
 H 11 in

 W 19
 D 19
 H 28 cm





Moon Faceted Lantern Ø 12 H 13³/4 in Ø30.5 H34 cm

Moon Globe Lantern Ø 12 ³/8 H 17 ¹/8 in Ø31.5 H43.5 cm

Moon Lanterns

Lanterns made from hand-blown Peking glass in white colour (sometimes called 'mutton fat white'). The glass has natural inclusions and bubbles that are inherent to this traditional technique and give uniqueness to each piece. Jars are blown and then laboriously polished by hand using jade-cutting methods. The tall Moon Globe Lantern has a smooth rounded surface while the lower Moon Faceted Lantern has eight angled rings.






Quilted Table Lamp

The texture on this lamp was inspired by an antique ring. The soft warmth of the bronze and the quilted effect create a beautifully reflective surface.

Ø 18 ¹/8 H 26 in Ø 46 H 66 cm



Otto Table Lamp

Understated table lamp with octagonal form finished in either Natural Distress shagreen, Natural parchment or Louro Preto wood. Cast top in bronze patina.

Ø 16 ¹/8 H 25 ⁵/8 in Ø41 H65 cm





Natural Distress Shagreen



333

Aquifer Table Lamp

The layers in this beautifully patinated sculptural table lamp evoke a sedimentary monolith.

Ø 18 1/8 H 27 3/8 in Ø46 H69.5 cm





Castries Table Lamp | Bronze Patina

A column of beautiful words inspired by poetry envelops the Castries lamp, now in dark bronze.

Ø 19 ³/₄ H 26 ³/₄ in Ø 50 H 68 cm





Castries Table Lamp | Polished Brass

Thoughts, graphics, sculpture, light! The text circling this lamp is a visual meditation on a poem written by Nobel Laureate Derek Walcott; 'Love After Love'. The poem is a reflection on the journey of life and Alex carved the wax to spend time with the ideas contained.

Ø 19 ³/₄ H 26 ³/₄ in Ø 50 H 68 cm





Totem Table Lamp

A sculptural lamp formed of Burned Ash wood bound by a 'bondage' of textured patinated brass. The interplay of grain and line creates a sense of power and energy.

> /8 H 29 ⁷/8 in H 76 cm









Inlet Table Lamps

An elliptical shade floats above either a pool of Natural Speckle shagreen or a sunburst oval of Beechwood straw marquetry that catch and reflect the light. The tapering structure is cast in bronze and finished in a dark patina.

W 17 ¹/₂ D 11 ³/₈ H 19 ¹/₄ in W 44.5 D 29 H 49 cm

Geo Table Lamp | Natural Speckle

Gorgeous forms in tone-on-tone pale shagreen and parchment make a beautiful architectural lamp.

W 24 ³/₄ D 24 ³/₄ H 19 ³/₄ in W 63 D 63 H 50 cr







Geo Table Lamp | Natural Chocolate

A lighting element of architectural simplicity, the Geo Table Lamp has an Ivory parchment column and Natural Chocolate shagreen shade that is lined with pure gold leaf and supported by bronze arms. The lamp has four bulb sockets. The simple geometric shape of the lamp is complemented by the mottled shagreen texture and the warm glow of gold leaf.

W 24 ³/₄ D 24 ³/₄ H 19 ³/₄ in W 63 D 63 H 50 cm





Cornice Table Lamps

A monumental marble block has been roughly chiseled and gilded to bring the light of pure gold or silver to the textures that happen as the stone is broken. No two pieces are the same. Linen shade.

 \emptyset 16 ¹/₈ H 20 ⁷/₈ in \emptyset 41 H 53 cm



Stem Table Lamps | Polished Steel









Natural Chocolate Shagreen



Stem Table Lamps | Bronze

A slender bronze base and stem holds a rigid shade that emits a lustrous glow. Finish options for the shade include Natural Chocolate shagreen, or Bronze or Ebony straw marquetry. All are lined inside with pure gold leaf.

Burnished Metal Straw





Fondre Table Lamp

A lamp inspired by the beautiful form of the Japanese 'warosoku' temple candle. The lamp is made in 'lvory over lvory Shagreen' – ivory shagreen which has been lacquered white. Finished with a smooth patinated base and inverted parchment or linen shade.

 $\emptyset 8^{1}/_{8}$ H 20 $^{5}/_{8}$ in $\emptyset 20.5$ H 52.5 cm





Globe Table Lamp

Simple and luxurious; a perfect sphere of cool Natural Speckle shagreen sits on a square bronze base. Linen shade.

Ø 16¹/₈ H 19¹/₈ in Ø 41 H 48.5 cm





Moulin Floor Lamp

Inspired by the idea of building a pillar of stacked irregular objects that are curved on every surface; an impossible task. The play of movement, balance, tension and texture creates a sculptural yet whimsical floor lamp. A single gilded disc adorns the centre. The shade is linen.

Ø 28 ³/₄ H 72 ¹/₄ in Ø 73 H 183.5 cm





Totemic floor lamp cast with the lost-wax technique in a fluid, dancing form accented with hand-applied mercury gold. Linen shade.

Ø 27¹/₂ H 69⁷/₈ in Ø 70 H 177.5 cm





Lithe Uplight





Carapace Uplight

Monumental uplight in sculpted cast bronze.

Ø 11 H 72 in Ø 28 H 183 cm







Torta Lantern

Torta is a lantern mosaic of raw, strong hand-beaten paper finished in a diversity of textures and hues. The light has a wonderful glowing energy and is raised on a slender cast bronze base. Torta brings together intricate craftsmanship with a relaxed chic mood - a friend to any evening.

Ø 16 H 44 ³/4 in Ø40.5 H113.5 cm



Ø 15 Ø 39



Woven Orb Lanterns

Woven copper lanterns based on Balinese cock-fighting baskets. The copper will slowly patinate and become darker. Wired for indoor use / water proof re-chargeable lanterns available for outdoor use.

	Large
³ /8 H 21 ⁷ /8 in	Ø 22 $^{1}/_{2}$ H 30 $^{1}/_{2}$ in
H55.5 cm	Ø 57 H 77.5 cm



Yemanyá Wall Sconce

ght pours out from behind a totemic black bronze oating at the centre of a wide cast bowl. The sconce pired by ideas of power and belief from Africa.

D 7 ⁵/8 in D 19.5 cm



Aloe Wall Sconces

Aloe is inspired by the natural world; like a shell or a succulent petal, the Aloe sconce glows and changes its mood whether lit or unlit. Astrid Dahl for Alexander Lamont.

W 9 ⁵/₈ H 13 ³/₄ D 5 ³/₄ in W 24.5 H 35 D 14.5 cm



Isthmus Sconce | Pepper Grey Parchment

A shield of soft ebony contours - the Isthmus sconce in black parchment.

W 13 H 8 ⁷/₈ D 6 ¹/₄ in W 33 H 22.5 D 16 cm

376





Isthmus Sconce | Natural Parchment

A shield-like slice of Natural parchment lined in pure gold creates a unique ivory wall lamp.

W 13 H 8 ⁷/₈ D 6 ¹/₄ in W 33 H 22.5 D 16 cm








Mentawai Sconce | White Bronze

A curving, elegant sculptural form in as a new alternative to dark bronze patina.

 $\begin{array}{c} W \; 8 \; {}^{1}\!/_{4} \; H \; 15 \; {}^{1}\!/_{2} \; D \; 4 \; {}^{1}\!/_{8} \; \text{in} \\ W \; 21 \quad H \; 39.5 \quad D \; 10.5 \; \text{cm} \end{array}$



Mentawai Sconce | Bronze

A sculptural bronze wall light inspired by the shields of Indonesia.

 $\begin{array}{c} W \ 8 \ ^1/_4 \ H \ 15 \ ^1/_2 \ D \ 4 \ ^1/_8 \ in \\ W \ 21 \ H \ 39.5 \ D \ 10.5 \ cm \end{array}$







Canoas Sconces

A delightful wall sconce in bronze, lined in pure goldleaf.

W 11 ³/₄ H 6 ¹/₈ D 6 ¹/₂ in W 30 H 15.5 D 16.5 cm







Folly Sconce

A teak leaf cast in lost wax bronze and finished in pure gold leaf to create a natural reflective surface. The intense colour of the gilding will fade over time to a soft antique patina.

W 10 ⁵/₈ H 23 ¹/₄ D 4 ³/₈ in W 27 H 59 D 11 cm





Marquis Sconces

A shield of bronze that mirrors the marquis diamond cut. With a richly sculpted texture in bronze, the sconce creates shafts of light emanating in lines and points.

W 7 $^{1}/_{4}\,$ H 20 $^{5}/_{8}$ D 4 $^{3}/_{4}$ in W 18.5 H 52.5 D 12 cm







Hourglass Sconce

Bronze with gold interior creates the most alluring light. Pure gold is emitted from behind an inner droplet that ebbs into the lower space.

W 8 ¹/4 H 17 ³/8 D 4 ³/4 in W 21 H 44 D 11 cm







Lacuna Sconce

A slice of light emanating from within. The tall carapace floats forward on arms that lift it from the gilded circle. A cicada in bronze and gold split by a lacuna - or void.

 $\begin{array}{c} W \ 9 \ {}^1/_2 \ H \ 16 \ {}^1/_8 \ D \ 4 \ {}^3/_4 \ in \\ W \ 24 \ H \ 41 \ D \ 12 \ cm \end{array}$









Archer Sconces

An elegant bronze patina stem supports a shade lined with hand-applied pure gold leaf. The shade is available in shagreen or in Bronze or Ebony straw marquetry.

W 5 $^{3}/_{4}$ H 25 $^{3}/_{8}$ D 8 $^{1}/_{2}$ in W 14.5 H 64.5 D 21.5 cm



Labellum Wall Sconce

A seductive bronze orchid propagated to live on a wall and emit light and shadow. Wrapped in its petals and delicate folds, the Labellum Wall Sconce is a unique piece inspired by the beauty and architecture of rare orchids. It contains an interior of pure gold leaf.

W 15 $^{1}/_{2}$ H 28 D 1 1 in W 39.5 H 71 D 28 cm









Cupola Ceiling Uplight

A lyrical form brings poetic light. A cast brass dome finished in White Eggshell held within a bronze oval, creates a stunningly beautiful ring of light upwards. Suspended by a chain of complementary varying loops.

W 14 ³/₈ H 87 D 12 ³/₈ in W 36.5 H 221 D 31.5 cm

Cupola Ceiling Downlight

A luminous play of rings and ovals. The hand-polished interior of this sculptural pendant lamp creates a striking ring of golden light downwards. The cupola is cast brass covered with White Eggshell. The suspension ring, unique chain and ceiling bracket are dark bronze.

 $\begin{array}{cccc} W & 14 \ {}^3/{}^8 & H \ 87 & D \ 12 \ {}^3/{}^4 \ in \\ W & 36.5 & H \ 221 & D \ 32.5 & cm \end{array}$

Chains are non-adjustable. Custom length upon request.













Folly Gesso Ceiling Lights

Leaves floating down from the ceiling. Teak leaves overlapping in plaster are suspended by three square-form chains available in gilded brass, black bronze patina or brass.

Chains are non-adjustable. Custom length upon request.

Ø 23 ³/8 H 35 ⁷/8 in Ø 59.5 H 91 cm



Goya Torchere

A golden bowl of naked flames is lifted on long burnt bronze textured legs with faceted polished feet. Included is a candle-holding frame that enables varied candles to be held securely and for easier cleaning.

Ø 15 ¹/₂ H 45 ¹/₄ in Ø 39.5 H 115 cm






Scarab Candle Sconce | Tall

Made from intricately inlaid beetle carapaces collected in the rice fields of Thailand, the Scarab Candle Sconce creates a mesmerizingly iridescent light. Strong sculptural elements in cast brass support a tapered candle.

W 6 ⁷/₈ H 18 ¹/₂ D 4 ¹/₂ in W 17.5 H 47 D 11.5 cm






Scarab Candle Sconce | Wide

Iridescent be oval cast br Expired bee

W 9 ⁷/8 H W 25 H



etle carapaces are meticulously inlaid into a horizontal iss frame and holder that supports a votive candle. es are collected in the rice fields of Thailand.

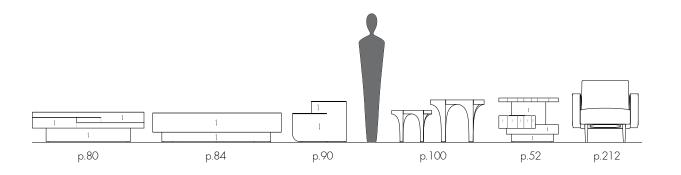
6¹/₂ D 3 in 16.5 D 7.5 cm

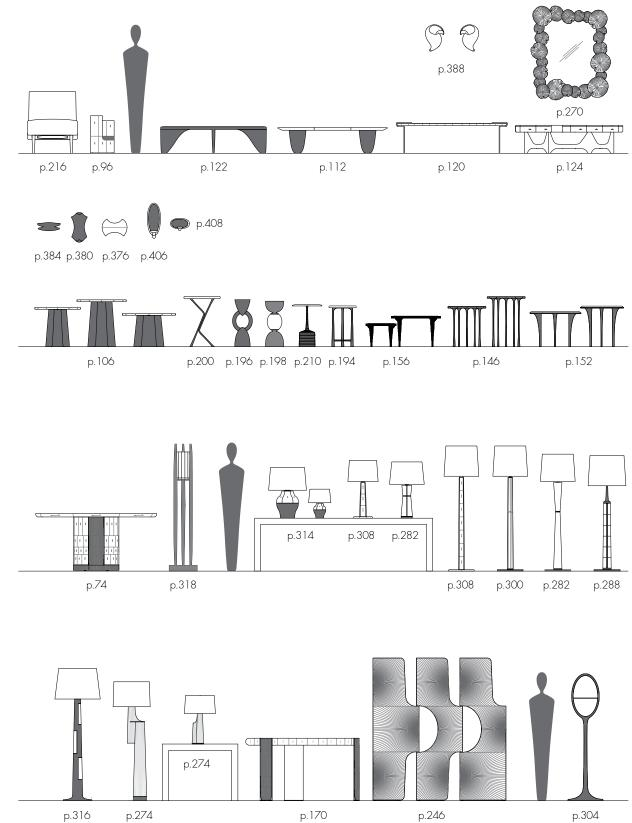
Understanding the Materials

Every Alexander Lamont design is handmade from beautiful natural materials: bronze, straw, shagreen, mica, calcite, parchment, indigo, marble, fine veneers, mother-of-pearl, beetle-wing, repoussé copper...

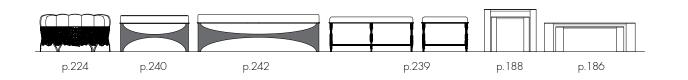
As such they are living materials and each piece will vary in tone and texture according to their nature. The colour and lines of stone and straw; the grain of parchment; the tone of bronze patina, will all be subtly different for each piece. The techniques we use allow the artisans to express their skills and this too adds a unique aspect to different pieces.

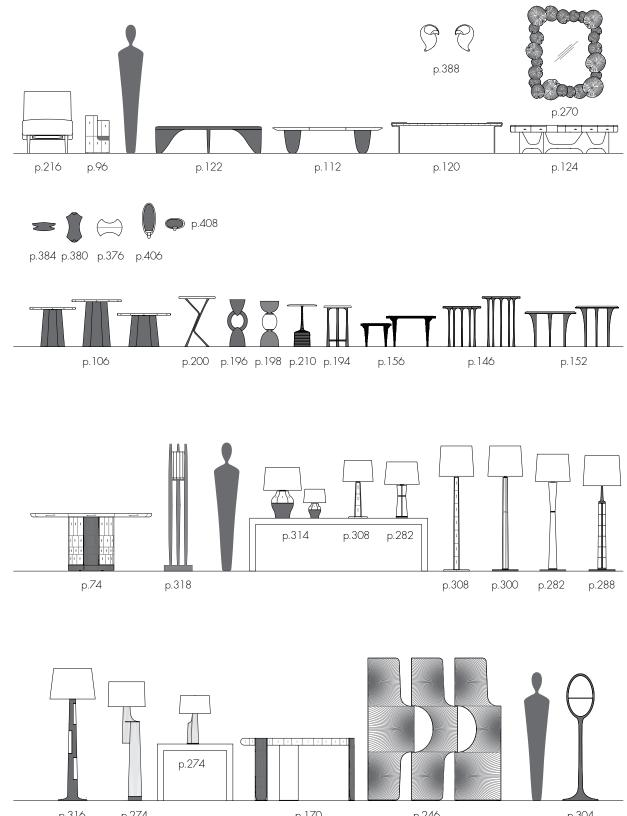
Acquiring an Alexander Lamont work is just the beginning. Nature, time and exceptional craftsmanship, if handled with care, enable each piece to slowly evolve and grow more beautiful, creating heirloom pieces that can be passed to the next generation. Care instructions can be obtained from our representatives.

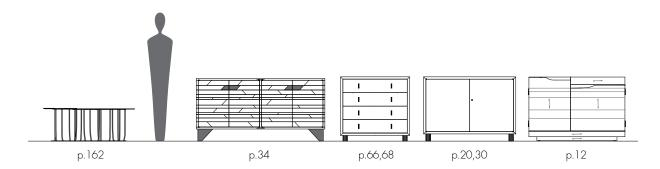




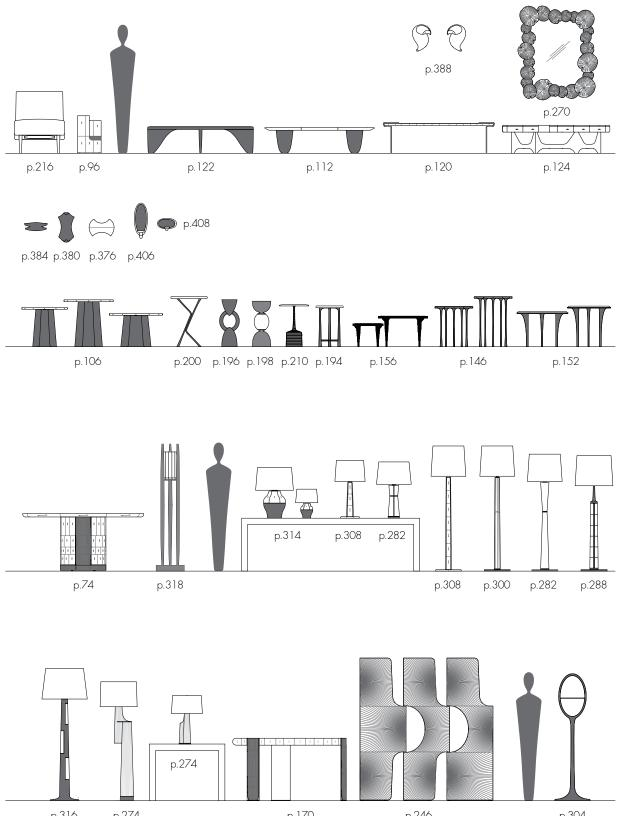


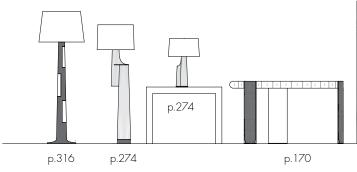


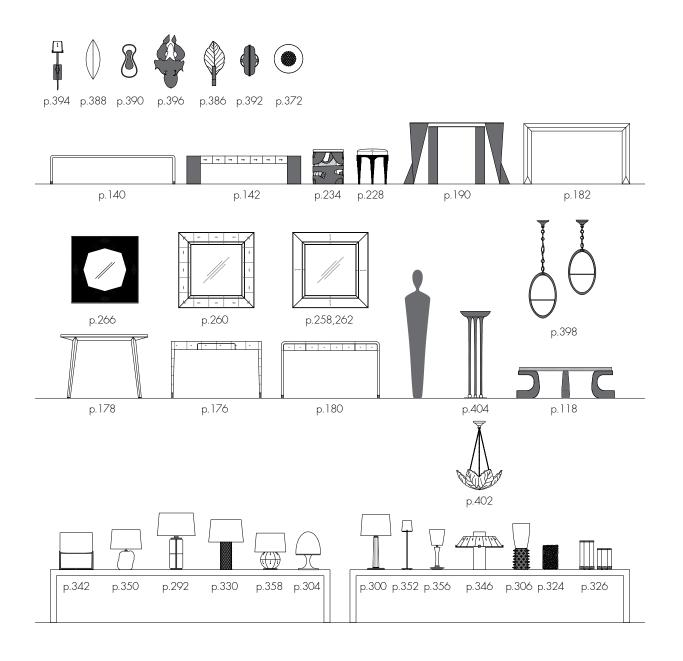





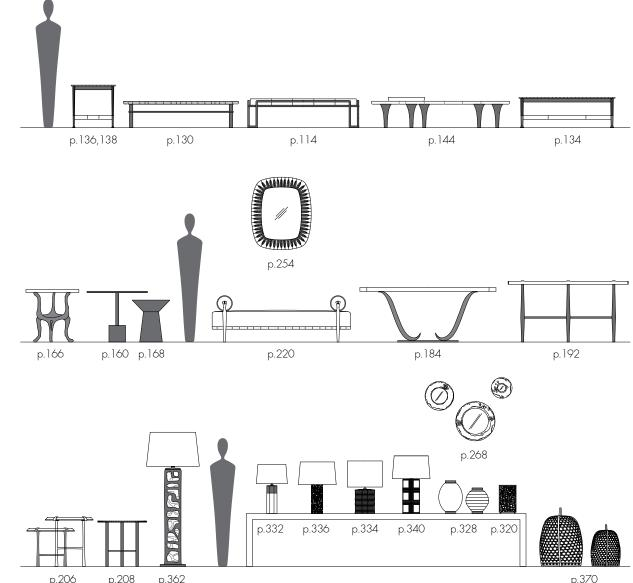


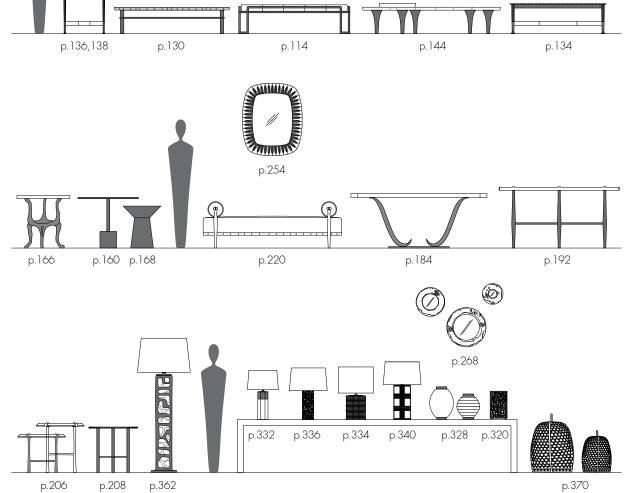


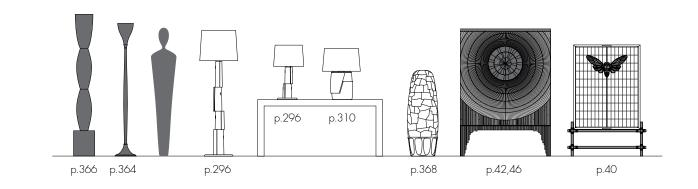




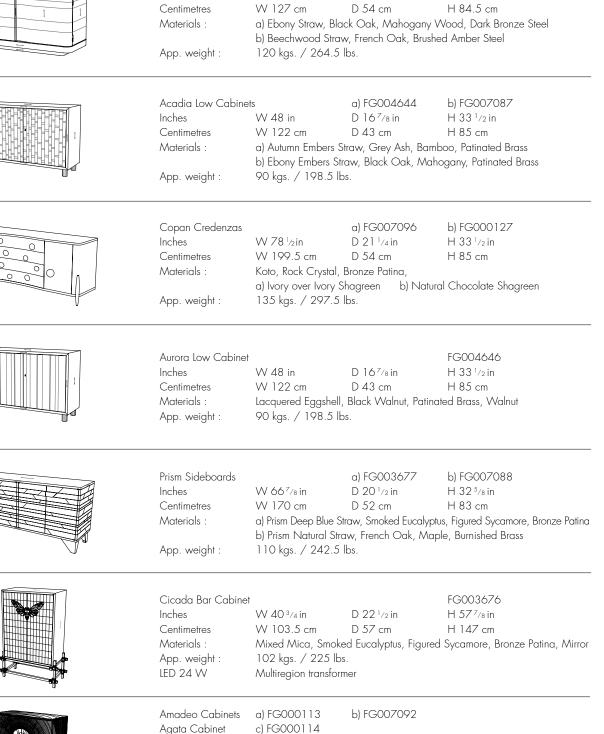








1	1 1



W 47 in

W 119.5 cm

150 kgs. / 330.5 lbs.

Inches

Centimetres

App. weight :

Materials

D 19¹/8 in

D 48.5 cm

b) Celadon Straw, French Oak, Burnished Brass

a) Ebony Straw, Wenge, Bronze Patina

c) Opal Straw, Wenge, Bronze Patina

H 66¹/8 in

H 168 cm

a) FG006984

D 21 ¹/4 in

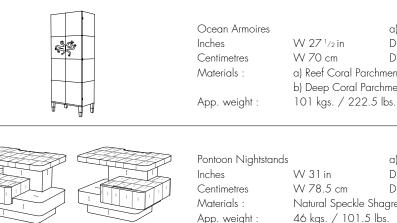
b) FG006985

H 33¹/4 in

Estribor Drinks Cabinets

W 50 in

Inches





Tijuca Nightstands	a) FG000125
Inches	W 34 $^{1}/_{2}$ in
Centimetres	W 87.5 cm
Materials :	a) Ebony Straw,
	b) Burnished Me
	c) Deep Blue Str
App. weight :	66 kgs. / 145.







4

0

0

0

6

0

Howdah Nightstand	
Inches	W 24
Centimetres	W 62
Materials :	Natur
App. weight :	36 kg

Inches



Hythe Tansu Inches W 36 in Centimetres W 91.5 cm Materials : App. weight 90 kgs. / 198.5 lbs.

Dover Tansu Inches Centimetres Materials : App. weight

W 36 in W 91.5 cm 90 kgs. / 198.5 lbs.



a) FG000076 b) FG000077 D 20¹/₂ in H 72⁷/8 in D 52 cm H 185 cm a) Reef Coral Parchment, Ivory Parchment, Bronze Patina, Walnut b) Deep Coral Parchment, Ivory Parchment, Polished Brass, Walnut

a) FG006986 b) FG006987 D 23 ⁵/8 in H 23 in D 60 cm H 58.5 cm Natural Speckle Shagreen - Matte, French Oak, Brushed Amber Steel

> b) FG005521 c) FG007575 D 21 ¹/4 in H 27 in D 54 cm H 68.5 cm Anigre, Bronze Patina etals Straw, Koto, Bronze Patina raw, Anigre, Bronze Patina .5 lbs.

FG000126 D 21 5/8 in H 27 in H 68.5 cm D 55 cm Natural Speckle Shagreen, Koto, Bronze Patina

FG003678 D 177/8 in H 25 ³/8 in D 45.5 cm H 64.5 cm ral Parchment, Grey Oak, Lie de Vin Nappa Leather, Bronze Patina

FG004642 D 18⁷/8 in H 33¹/2 in D 48 cm H 85 cm Burnished Woven Straw, Patinated Brass, Maple, Embossed Leather

FG004643 D 18⁷/8 in H 33¹/₂ in H 85 cm D 48 cm Natural Parchment, Grey Ash, Patinated Brass, Maple, Embossed Leather

Escada BookcaseFG005427InchesW 55 1/8 inD 14 3/8 inH 44 1/4 inCentimetresW 140 cmD 36.5 cmH 112.5 cmMaterials :Burnished Metals Straw, Fumed Larch, Gold Plated BrassApp. weight :78 kgs. / 172 lbs.	Portico Side Tables - Small Inches W 12 ¹ /4 in Centimetres W 31 cm Materials : Bronze Patina, Pati a) Café au lait Par- b) Pepper Grey Pa App. weight : 9 kgs. / 20 lbs.
Corteza Dining Tables a) FG006997 b) FG007077 Inches Dia 63 in H 29 ³ /4 in Centimetres Dia 160 cm H 75.5 cm Materials : French Oak, Dark Cherry - Grooves, Bronze Patina, a) Natural Speckle Shagreen - Matte b) Natural Chocolate Shagreen - Unpolished App. weight : 115 kgs. / 253.5 lbs	Isola Spot Tables Inches W 8 ⁵ /8 in Centimetres W 22 cm Materials : Cocoa Parchment a) Bronze Patina App. weight : 15 kgs. / 34 lbs.
Pontoon Cocktail TableFG006990InchesW 37 inL 58 inH 15 1/2 inCentimetresW 94 cmL 147.5 cmH 39.5 cmMaterials :Natural Speckle Shagreen - Matte, French OakApp. weight :64 kgs. / 141 lbs.	Isola Side tables Inches W 12 in Centimetres W 30.5 cm Materials : Cocca Parchment a) Bronze Patina App. weight : 27 kgs. / 59.5 lb
Kumo Cocktail Tables a) FG006988 b) FG006989 Inches W 32 ¹ /4 in L 67 in H 15 ¹ /8 in Centimetres W 82 cm L 170 cm H 38.5 cm Materials : a) Ebony Straw, Black Oak b) Beechwood Straw, French Oak App. weight : 70 kgs. / 154.5 lbs.	Pavé Tables - Tall a) FG003680 Inches Dia 25 ⁵ /8 in Centimetres Dia 65 cm Materials : a) White Eggshell b) Burnished Brass c) Polished Brass, C App. weight : 37 kgs. / 81.5 lb
Estribor Side Tablesa) FG006992b) FG006991InchesW 13 inL 28 inH 21 1/4 inCentimetresW 33 cmL 71 cmH 54 cmMaterials :French Oak, Patinated Brass - Droplets a) Beechwood Strawb) Ebony StrawApp. weight :28 kgs. / 61.5 lbs.	Pavé Tables - Smalla) FG003681InchesDia 23 5/8 inCentimetresDia 60 cmMaterials :a) White Eggshellb) Burnished Brassc) Polished Brass, FApp. weight :29 kgs. / 64 lbs.
Malabar Spot Tablesa) FG006994b) FG006993InchesW 12 1/4 inL 12 1/4 inH 19 1/2 inCentimetresW 31 cmL 31 cmH 49.5 cmMaterials :French Oak, Patinated Brass - Droplets, Patinated Brass - Grooves a) Natural Speckle Shagreenb) Charcoal Grey ShagreenApp. weight :17 kgs. / 37.5 lbs.	Pavé Tables - Low a) FG003682 Inches Dia 27 1/2 in Centimetres Dia 70 cm Materials : a) White Eggshell b) Burnished Brass c) Polished Brass, I App. weight : 33 kgs. / 73 lbs.
Portico Side Tables - Large a) FG006333 b) FG007039 Inches W 16 ³ / ₈ in L 28 in H 22 in Centimetres W 41.5 cm L 71 cm H 56 cm Materials : Bronze Patina, Patinated Brass, a) Café au lait Parchment - Lacquered b) Pepper Grey Parchment - Lacquered App. weight : 18 kgs. / 40 lbs.	Medina Coffee Table Inches W 37 in Centimetres W 94 cm Materials : Natural Parchment App. weight : 56 kgs. / 123.5

418

a) FG006334 b) FG007040 L 20⁷/₈ in H 16¹/₂ in L 53 cm H 42 cm Patinated Brass, Parchment - Lacquered Parchment - Lacquered

a) FG006332 b) FG007381 L 8 ⁵/8 in H 22 in L 22 cm H 56 cm ent - Lacquered, a b) Parchment - Lacquered ps.

a) FG006331 b) FG007380 L 16 in H 17 ¹/₈ in L 40.5 cm H 43.5 cm ent - Lacquered, b) Parchment - Lacquered 5 lbs.

b) FG007378 c) FG007044 H 24 ³/8 in H 62 cm ell Lacquer, Natural Chocolate Shagreen, Burnished Brass ass s, Clear Amber Mica, Burnished Brass i Ibs.

b) FG007377 c) FG007043 H 20 ¹/₂ in H 52 cm ell Lacquer, Natural Speckle Shagreen, Burnished Brass ass s, Pewter Mica, Burnished Brass os.

b) FG007379 c) FG007045 H 17³/s in H 44 cm ell Lacquer, Natural Chocolate Shagreen, Burnished Brass ass s, Deep Amber Mica, Burnished Brass as.

FG004650 L 57 ¹/₈ in H 13 ³/₈ in L 145 cm H 34 cm ent, Patinated Brass, Bronze Patina .5 lbs.



Largo Coffee Tables Inches Centimetres Materials App. weight

W 577/8 in W 147 cm Bronze Patina, 120 kgs. / 264.5 lbs.

a) FG000091 b) FG000092 L 57 ⁷/8 in H 15 in L 147 cm H 38 cm a) Natural Parchment b) Pepper Grey Parchment



Damascus Coffee Table W 36 in Inches W 91.5 cm Centimetres Bronze Patina, Materials : 45 kgs. / 99 lbs. App. weight :



Eshú Coffee Table Inches Centimetres Materials : App. weight

W 50³/4 in L 50 ³/4 in W 129 cm L 129 cm Burnt Coral Ombré Straw, Bronze Patina 67 kgs. / 148 lbs.

FG005429 H 16¹/8 in H41cm







Massif Coffee Table Inches Centimetres Materials : App. weight :

FG004649 W $27^{1/2}$ in L 58 ½ in H 16 in W 70 cm L 147.5 cm H 40.5 cm Natural Speckle Shagreen Unpolished, Bronze Patina 72 kgs. / 159 lbs.



Turtle Coffee Table Inches Centimetres Materials App. weight

W 39³/8 in L 55 ¹/8 in W 100 cm L 140 cm Natural Parchment, Bronze Patina 62 kgs. / 136.5 lbs.

FG003679 H 14 in H 35.5 cm



Alexandria Side Tables W 23 in Inches Centimetres W 58.5 cm Materials : Polished Brass, Black Oak, a) Deep Amber Mica

App. weight :

Tourbillon Table

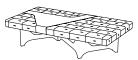
Centimetres

App. weight

Materials :

Inches


Alexandria Salon Table Inches W 17⁷/8 in Centimetres W 45.5 cm Materials : App. weight 20 kgs. / 44 lbs.



Inches Centimetres Materials : App. weight :

Forge Coffee Table W 29 in L 56 in W 73.5 cm L 142 cm 78 kgs. / 172 lbs.

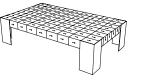
FG006326 H 14⁵/8 in H 37 cm Natural Speckle Shagreen Unpolished, Bronze Patina, Patinated Brass



Lattice Console Inches Centimetres Materials App. weight :

L 67 ³/8 in $W \, 14^{1/2} in$ W 37 cm L171 cm Tundra Lacquer, Bronze Patina 43 kgs. / 95 lbs.

FG006327 H 31 ¹/₂ in H 80 cm



Angle Coffee Table Inches Centimetres Materials App. weight :

W 357/8in W 91 cm 70 kgs. / 154.5 lbs.

 $W 27^{1/2}$ in

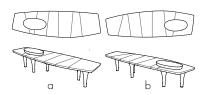
W 70 cm



Lattice Side Table Inches Centimetres Materials : App. weight

W 18¹/8 in L 23 ¹/4 in W 46 cm L 59 cm Tundra Lacquer, Bronze Patina 21 kgs. / 46.5 lbs.

FG006328 H 23⁷/8 in H 60.5 cm



Marassa Coffee Tab	oles
Inches	W 21 ⁵ /8 in
Centimetres	W 55 cm
Materials :	Natural Parchm
App. weight :	33 kgs. / 73 lk

a) FG000109	b) FG007097
L 60 in	H 13 ⁵ /8 in
L152.5 cm	H 34.5 cm

a) Natural Distress Shagreen b) Natural Speckle Shagreen

FG000096 L 50 in H 15³/4 in L 127 cm H 40 cm Ivory over Ivory Shagreen, Polished Brass, Black Oak

a) FG000094 b) FG000095 H 22 in L 23 in L 58.5 cm H 56 cm b) Pewter Mica 13 kgs. / 28.5 lbs.

FG000064 L 23 in H 22 in L 58.5 cm H 56 cm Bronze Shagreen, Polished Brass, Black Oak

FG000083 L 65 in H 15 in L 165 cm H 38 cm Natural Chocolate Shagreen, Patinated Brass 38 kgs. / 84 lbs.

FG000062 L 59 ³/8 in H 14 ⁵/8 in H 37 cm L151 cm Natural Chocolate Shagreen, Bronze Patina

> a) FG005430 b) FG005431 L 72 in H 13³/4 in L 183 cm H 35 cm nent Lacquered, Bronze Patina, Black Marble bs.

Ammonite Side Tables - Tall a) FG004658 b) FG007041 c) FG007165 Inches Dia 19 ³/4 in H 26 in Centimetres Dia 50 cm H 66 cm Materials : a) Bronze Patina, Lacquered Eggshell b) White Bronze, White Eggshell Lacquer c) Bronze Patina, Natural Horn App. weight : 18 kgs. / 39.5 lbs.	Block Arm Table FG000060 Inches W 9 ⁵ /8 in L 30 ⁷ /8 in H 26 ³ /8 in Centimetres W 24.5 cm L 78.5 cm H 67 cm Material : Bronze Patina App. weight : 23 kgs. / 50.5 lbs.
Ammonite Side Tables - Low a) FG004659 b) FG007042 c) FG007166 Inches Dia 19 ³ /4 in H 20 ⁷ /8 in Centimetres Dia 50 cm H 53 cm Materials : a) Bronze Patina, Lacquered Eggshell b) White Bronze, White Eggshell Lacquer	Fillo Long Tablesa) FG000007b) FG000008InchesW 24 inL 47 ¼inH 17 1/8 inCentimetresW 61 cmL 120 cmH 43.5 cmMaterials :a) Bronze Patinab) Silvered BronzeApp. weight :33 kgs. / 73 lbs.
c) Bronze Patina, Natural Horn App. weight : 16.5 kgs. / 36.5 lbs. Quill Side Tables - Tall a) FG004660 b) FG004724 Inches W 20 1/2 in L 22 5/8 in H 21 in	Fillo Round Table - LowFG005477InchesW 15 inL 15 1/8 inH 13 3/4 inCentimetresW 38 cmL 38.5 cmH 35 cmMaterial :Silvered BronzeApp. weight :6 kgs. / 13 lbs.
Centimetres W 52 cm L 57.5 cm H 53.5 cm Materials : Bronze Patina, a) Onyx Marble b) Black Marble App. weight : 29 kgs. / 64 lbs. Quill Side Tables - Low a) FG004661 b) FG004725	Fillo Round Table - TallFG005478InchesW 14 1/8 inL 15 1/8 inH 15 3/4 inCentimetresW 36 cmL 38.5 cmH 40 cmMaterial :Silvered BronzeApp. weight :7 kgs. / 15.5 lbs.
Inches W 24 ³ / ₈ in L 26 ⁵ / ₈ in H 18 ¹ / ₄ in Centimetres W 62 cm L 67.5 cm H 46.5 cm Materials : Bronze Patina, a) Onyx Marble b) Black Marble App. weight : 23.5 kgs. / 52 lbs.	Amaranth Lamp Table FG000069 Inches Dia 27 ¹ / ₂ in H 27 ³ / ₈ in Centimetres Dia 70 cm H 69.5 cm
Lapis Side Tables - Large a) FG005433 b) FG007107 c) FG007099 d) FG007105 Inches W 10 ³ / ₈ in L 25 ⁵ / ₈ in H 16 in Centimetres W 26.5 cm L 65 cm H 40.5 cm Materials : a) Lapis Lacquer, Bronze Patina c) Ivory Lacquer, Bronze Patina d) Ivory Lacquer, Burnished Brass App. weight : 8.5 kgs. / 18.5 lbs.	Materials : Bronze Patina, Antique Ivory Tusk Gesso App. weight : 23 kgs. / 50.5 lbs. Brancusi Spiral Table FG000001 Inches Dia 19 ⁵ / ₈ in H 21 ⁷ / ₈ in
Lapis Side Tables - Small a) FG005432 b) FG007106 c) FG007098 d) FG007104 Inches W 10 ³ /8 in L 15 ³ /4 in H 12 ¹ /4 in	Centimetres Dia 50 cm H 55.5 cm Material : Bronze Patina App. weight : 19 kgs. / 42 lbs. Corteza Console Tables a) FG006995 b) FG006996 Inches W 15 ³ /4 in L 59 in H 32 ¹ /2 in
CentimetresW 26.5 cmL 40 cmH 31 cmMaterials :a) Turquoise Lacquer, Bronze Patinab) Turquoise Lacquer, Burnished Brassc) Ivory Lacquer, Bronze Patinad) Ivory Lacquer, Burnished BrassApp. weight :6 kgs. / 13 lbs.	CentimetresW 40 cmL 150 cmH 82.5 cmMaterials :French Oak, Bronze Patina - Grooves a) Natural Distress Shagreenb) Natural Speckle Shagreen - MatterApp. weight :83 kgs. / 183 lbs.

422



Ledge Console Desk FG004648 W 18⁷/8 in L 46⁷/8 in H 29 ³/4 in Inches W 48 cm L119 cm H 75.5 cm Centimetres Natural Distress Shagreen, Bronze Patina, Maple Materials App. weight : 25 kgs. / 55 lbs.

Etched Twin Side Table W 15³/4 in Inches Centimetres W 40 cm Material Steel App. weight : 19 kgs. / 42 lbs.



Facet Console Inches Centimetres Material : App. weight :

W 14¹/8 in L 45 ¹/4 in W 36 cm L115 cm Natural Speckle Shagreen 32 kgs. / 70.5 lbs.

FG000086 H 33¹/8 in H 84 cm



Etched Twin Console W 13³/8 in Inches Centimetres W 34 cm Material : Patinated Steel 72 kgs. / 159 lbs. App. weight



Cliff Console Desk Inches Centimetres Materials : App. weight :

W 15 in L 51 ¹/8 in W 38 cm L 1 30 cm Natural Parchment, Natural Speckle Shagreen, Patinated Brass, Maple 43 kgs. / 95 lbs.

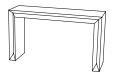
L 55 ¹/8 in

L 140 cm

FG004656 H 29¹/₂ in H 75 cm



Orpheus Console Table Inches W 16 in Centimetres W 40.5 cm Materials : App. weight :



Kertas Console Inches Centimetres Material : App. weight

W 15³/4 in W 40 cm Natural Distress Shagreen 42 kgs. / 92.5 lbs.

FG000079 H 31 $^{1}/_{2}$ in H 80 cm





Margot Side Tables a) FG000097 b) FG000098 Inches Dia 14¹/8 in Centimetres Dia 36 cm Materials : Bronze Patina,

App. weight :

8 kgs. / 17.5 lbs.



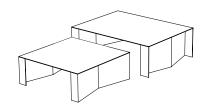
Fougère Dining Table Inches W 43 1/4 in Centimetres W 110 cm Materials : App. weight :

FG005077 L 70 ⁷/8 in H 28 ³/8 in L 180 cm H 72 cm Bronze Patina, Lacquered Natural Chocolate Shagreen 140 kgs. / 308.5 lbs.



Void Spot Table Inches Centimetres Material : App. weight

W 77/8 in W 20 cm Bronze Patina 12 kgs. / 26.5 lbs.



Etched Twin Coffee Table Inches W 35¹/₂ in Centimetres W 90 cm Materials Steel 80 kgs. / 176.5 lbs. App. weight

FG007585 L 47 1/4 in H 16¹/2 in L 120 cm H 38 cm



Ovum Spot Tables Inches Centimetres Materials App. weight :

a) FG003731 b) FG003686 Dia $9^{1/2}$ in H 23 ³/4 in Dia 24 cm H 60 cm Bronze Patina , a) Calcite Natural b) Lacquered Eggshell a) 20 kgs. / 44 lbs. b) 15 kgs. / 33 lbs.

L 27 in L 68.5 cm FG007586 H 22 in H 56 cm

L 55 ½ in	
L 140 cm	

FG000118 H 31 7/8 in H 81 cm

L 62 ⁵/8 in L 159 cm Lacquered Eggshell, Bronze Patina 68 kgs. / 150 lbs.

FG000108 H 31⁷/8 in H 81 cm

c) FG000099 d) FG000100 H 21 1/4 in H 54 cm a) Red Moon Lacquer b) Pepper Grey Parchment c) Ivory Parchment d) Charcoal Grey Shagreen

FG003687 L 10 ³/8 in H 24 ³/8 in L 26.5 cm H 62 cm



Wishbone Side Tables a) FG003684 b) FG007086 d) FG007568 e) FG007525 Inches Dia 187/8 in Centimetres Dia 48 cm Materials : Bronze Patina, White Bronze, 13 kgs. / 28.5 lbs.

W 14⁵/8 in

16 kgs. / 35 lbs.

W 37 cm

c) FG007046 H 26 ¹/8 in H 66.5 cm a) Shibori Tie-dyed Parchment b) Natural Parchment c) Pepper Grey Parchment d) Ivory Parchment e) Natural Parchment

FG000107

H 25 ³/4 in

H 65.5 cm

FG000104

H 20 ¹/8 in

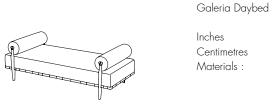
FG000101

FG004657

H 51 cm



Mirador Slipper Chairs a) FG006319 b) FG006320 Inches W 26 in W 66 cm Centimetres Materials a) Espresso Woven Fabric, Bronze Patina c) Cinnabar Red Velvet Fabric, Patinated Brass App. weight : 37 kgs. / 81.5 lbs.



a) FG006316 b) FG007100 c) FG007101 d) FG007102 e) FG007103 W 72 in D 35 1/4 in H 24 1/4 in W 183 cm D 89.5 cm H 61.5 cm Natural Chocolate Shagreen, Ecru Woven Fabric, Cocoa Chenille Fabric, Bronze Patina c) Calcite Natural a) Aventurine b) Black Marble d) Calcite Amber e) Onyx Marble 70 kgs. / 154.5 lbs. App. weight



Fan Ottoman Inches Centimetres Materials : App. weight

Dia 36 ⁵/8 in Dia 93 cm 50 kgs. / 110 lbs.



Fan Tabouret Inches Centimetres Materials : App. weight

W 19³/4 in W 50 cm Grey Velvet, Bronze Patina 8 kgs. / 17.5 lbs.



Rve Stool Inches Centimetres Materials App. weight

Dia 16³/8 in Dia 41.5 cm 12 kgs. / 26.5 lbs.



Rye Benches - Long Inches Centimetres Materials : App. weight

W 44 1/4 in W 112.5 cm 22 kgs. / 48.5 lbs.



Drop Side Table - Low Inches Centimetres Materials : App. weight :

Atlas Side Table

Inches Centimetres

Material :

App. weight

App. weight :

Inches

Centimetres

App. weight :

Materials :

Drop Side Table - Tall

W 14 5/8 in L 25 in W 37 cm L 63.5 cm Bronze Patina, Beechwood Straw Marguetry 15 kgs. / 33 lbs.

L 25 in

Bronze Patina, Beechwood Straw Marquetry

L 63.5 cm

Dia 25 ³/8 in

Dia 64.5 cm

Bronze Patina

H 23 ⁵/8 in H 60 cm 27 kgs. / 59.5 lbs.

Cable Side Table Inches Dia 15¹/₂ in Centimetres Dia 39.5 cm Bronze Patina Material : App. weight :

H 21⁷/8 in H 55.5 cm 17 kgs. / 37.5 lbs.



Mirador Lounge Chairs a) FG006317 b) FG006318 Inches W 34¹/₄ in D 34 in H 32¹/4 in Centimetres W 87 cm D 86.5 cm H 82 cm Materials a) Cocoa Parchment - Lacquered, Espresso Woven Fabric, Bronze Patina b) Café au lait Parchment - Lacquered, Ecru Woven Fabric, Patinated Brass

App. weight : 53 kgs. / 117 lbs.

426

c) FG006321	d) FG006322
D 34 in	H 32 1/4 in
D 86.5 cm	H 82 cm

b) Cement Woven Fabric, Patinated Brass d) Midnight Blue Velvet Fabric, Bronze Patina

FG004666

H 19³/4 in H 50 cm Espresso Woven Fabric, Bronze Patina

> D 11³/4 in D 30 cm

FG000067 H 17³/4 in H 45 cm

H 18¹/4in H 46.5 cm Ecru Woven Fabric, Burnished Brass

a) FG004664 D 15¹/8 in D 38.5 cm Camel Woven Fabric, a) Bronze Patina FG005434

b) FG004731

H 18¹/8 in

H 46 cm

b) Burnished Brass

Inches W 24 5/8 in D 15 1/8 in H 18 Centimetres W 62.5 cm D 38.5 cm H 46			Aquifer Mirror Inches Centimetres Materials : App. weight :	W 27 W 69 Café d 19 kg
Hudson Stool FGOC Inches Dia 16 in H 17 ⁷ /8 in Centimetres Dia 40.5 cm H 45.5 cm Materials : Oil-rubbed steel, Polished steel, Lie de Vin Nappo App. weight : 12 kgs. / 26.5 lbs.			Tribute Mirrors Inches Centimetres Materials : App. weight :	W 31 W 79 a) Dee b) Pew 30 kg
Reel Stool FGOO Inches Dia 15 ³ /4 in H 17 ³ /4 in Centimetres Dia 40 cm H 45 cm Materials : Natural Chocolate Shagreen, Aluminium App. weight : 22 kgs. / 48.5 lbs.	0088	a,b c	Volta Mirrors Inches Centimetres Materials : App. weight :	a) FG(W 39 W 10 Patina a) Day c) Nat 34 kg
Japan Block Stool FG00 Inches W 13 ³ / ₄ in D 13 ³ / ₄ in H 17 Centimetres W 35 cm D 35 cm H 44 Material : Bronze Patina App. weight : 28 kgs. / 61.5 lbs.	¹ /2 in		Amulet Mirror - Recto Inches Centimetres Materials : App. weight :	angle W 19 W 49 Patina 17 kg
Wing BenchFGOCInchesW 36 ³/8 inD 14 ³/4 inH 18CentimetresW 92.5 cmD 37.5 cmH 48Materials :Jacquard Fabric, Bronze PatinaApp. weight :31 kgs. / 68.5 lbs.	⁷ / ₈ in		Amulet Mirror - Roun Inches Centimetres Materials : App. weight :	nd W 28 W 71 Patina 9.5 kg
Wing Bench Long FGOC Inches W 64 in D 14 ³ /4 in H 19 Centimetres W 162.5 cm D 37.5 cm H 49 Materials : Camel Woven Fabric, Bronze Patina App. weight : 60 kgs. / 132.5 lbs.	¹ / ₂ in		Gemstone Mirrors Inches Centimetres Materials : App. weight :	W 34 W 88 Patina 24 kg
Flamengo Screens a) FG000128 b) FG005523 c) FG Inches W 69 ¹ / ₄ in H 74 in D 1 ⁵ , Centimetres W 176 cm H 188 cm D 4 c Materials : a) Silvered Straw, Koto b) Ebony Straw,	m		Lune Mirror - Small Inches Centimetres Materials :	Dia 10 Dia 22 Pure G

App. weight :

a) Silvered Straw, Koto b) Ebony Straw, Wenge c) Mercury Gold Straw, Koto 72 kgs. / 159 lbs.

FG006325 H 35 ⁵/8 in D 2 ¹/8 in H 90.5 cm D 5.5 cm Café au lait Parchment - Lacquered, Bronze Patina, Mirror 19 kgs. / 42 lbs.

W 27 $^{1}\!/\!_{8}$ in

W 31 1/8 in

a) FG005447

W 39³/8 in

W 100 cm

W 19¹/2in

W 49.5 cm

W 28 ¹/8 in

W 71.5 cm

W 34⁷/8 in

W 88.5 cm

Dia 107/8 in Dia 27.5 cm

4 kgs. / 9 lbs.

App. weight :

W 79 cm

W 69 cm

a) FG006323 b) FG006324 H 37 ³/4 in D 2 ³/8 in H 96 cm D6cm a) Deep Amber Mica, Patinated Brass, Mirror b) Pewter Mica, Patinated Brass, Mirror 30 kgs. / 66.5 lbs.

b) FG007047 c) FG005448 H 39 ³/8 in D 2 in D5cm H 100 cm Patinated Brass, Mirror, a) Daybreak Ombré Straw b) Burnt Coral Ombré Straw c) Natural Speckle Shagreen, Natural Chocolate Shagreen 34 kgs. / 75 lbs.

FG004668 H 43⁷/8 in D 1 ⁵/8 in H 111.5 cm D4cm Patinated Brass, Daybreak Ombré Straw, Mirror 17 kgs. / 37.5 lbs.

FG004667 H 28 ¹/8 in D 1 ³/8 in H71.5 cm D 3.5 cm Patinated Brass, Natural Ombré Straw, Mirror 9.5 kgs. / 21 lbs.

a) FG000053 H 34⁷/8 in H 88.5 cm Patinated Brass, Mirror, a) Aqua Straw 24 kgs. / 53 lbs.

b) FG000054 D 1 ⁵/8 in D4cm b) Burnished Metals Straw

FG000055

D] ³/4 in D 4.5 cm Pure Gold, Bronze Patina, Mirror

Lune Mirror - Medium FG000056 Inches Dia 15 in D 2 in Centimetres Dia 38 cm D 5 cm Materials : White Gold, Bronze Patina, Mirror App. weight : 8 kgs. / 17.5 lbs.	Demi-Monde Floor Lamps a) FG000026 b) FG007051 c) FG007050 Inches Dia 19 ³ /4 in H 60 ¹ /4 in Centimetres Dia 50 cm H 153 cm Materials : a) Natural Speckle Shagreen, Bronze Patina, Ivory Linen b) Natural Chocolate Shagreen, Bronze Patina, Ivory Linen c) Natural Speckle Shagreen, Lacquered Natural Brass, Ivory Linen App. weight : 16 kgs. / 35.5 lbs. E27 Max 60W x 1
Lune Mirror - Large FG000057 Inches Dia 20 ¹ / ₂ in D 2 ³ / ₄ in Centimetres Dia 52 cm D 7 cm Materials : Mercury Gold, Bronze Patina, Mirror App. weight : 14 kgs. / 31 lbs.	Canister Table Lamps a) FG000023 b) FG007056 Inches Dia 19 ³ /4 in H 29 ¹ /2 in Centimetres Dia 50 cm H 75 cm Materials : Bronze Patina, Ivory Linen, a) Natural Speckle Shagreen b) Natural Chocolate Shagreen App. weight : 14 kgs. / 31 lbs. E27 Max 60W x 1
Fillo Mirror FG000050 Inches W 41 ¹ / ₂ in H 49 in D 1 ¹ / ₈ in Centimetres W 105.5 cm H 124.5 cm D 3 cm Material : Bronze Patina App. weight : 31 kgs. / 68.5 lbs.	Serac Floor Lamps a) FG006336 b) FG007049 Inches Dia 19 ³ /4 in H 65 ¹ /2 in Centimetres Dia 50 cm H 166.5 cm Materials : Bronze Patina, Ivory Linen, a) Natural Distress Shagreen b) Natural Speckle Shagreen App. weight : 20 kgs. / 45 lbs. E27 max 60W x1
Drift Floor Lamps a) FG007001 b) FG007000 Inches Dia 19 ¹ /4 in H 62 in Centimetres Dia 49 cm H 157.5 cm Materials : Patinated Brass - Grooves, Patinated Brass, Ivory Linen, a) Beechwood Straw b) Ebony Straw App. weight : 27 kgs. / 59.5 lbs. E27 Max 60W x 1	Serac Table Lamps a) FG006337 b) FG007052 Inches Dia 15 ³ /4 in H 28 ¹ /4 in Centimetres Dia 40 cm H 72 cm Materials : Bronze Patina, Ivory Linen, a) Natural Distress Shagreen b) Natural Speckle Shagreen App. weight : 8.5 kgs. / 19 lbs. E27 max 60W x1
Drift Table Lampsa) FG006999b) FG006998InchesDia 16 ¹ / ₈ inH 25 ³ / ₈ inCentimetresDia 41 cmH 64.5 cmMaterials :Patinated Brass - Grooves, Patinated Brass, Ivory Linen, a) Beechwood Strawb) Ebony StrawApp. weight :6 kgs. / 13.5 lbs.E27 Max 60W x 1	Plume Floor Lampsa) FG005439b) FG007048InchesDia 18 ½ inH 65 ½ inCentimetresDia 46 cmH 165.5 cmMaterials :Bronze Patina, Ivory Linena) Natural Ombré Strawb) Dusk Ombré StrawApp. weight :10 kgs. / 22 lbs.E27 max 60W x 1
Maluku Floor Lampsa) FG004672b) FG007089InchesDia 18 ½ inH 61 inCentimetresDia 46 cmH 155 cmMaterials :Bronze Patina, Ivory Linen, a) Natural Parchmentb) Azur ParchmentApp. weight :11 kgs. / 24.5 lbs.E27 Max 60W x 1	Plume Table Lampsa) FG005438b) FG007053InchesDia 15 3/4 inH 28 3/4 inCentimetresDia 40 cmH 73 cmMaterials :Bronze Patina, Ivory Linen, a) Natural Ombré Strawb) Dusk Ombré StrawApp. weight :5.5 kgs. / 12 lbs.E27 max 60W x 1
Maluku Table Lamps a) FG004671 b) FG007090 c) FG007409 Inches Dia 18 ¹ / ₈ in H 29 ³ / ₈ in Centimetres Dia 46 cm H 74.5 cm Materials : Bronze Patina, Ivory Linen, a) Natural Parchment b) Leaf Green Parchment d) Pepper Grey Parchment App. weight : 6 kgs. / 13.5 lbs. E27 Max 60W x 1	Cupola Floor Lamp Inches W 18 ¹ / ₄ in D 12 ³ / ₄ in H 66 ¹ / ₈ in Centimetres W 46.5 cm D 32.5 cm H 168 cm Materials : White Eggshell Lacquer, Polished Brass, Bronze Patina App. weight : 32 kgs. / 70.5 lbs. E27 max 60W x 1

Cupola Table LampFG005440InchesDia 12 ³/4 inH 19 7/8 inCentimetresDia 32.5 cmH 50.5 cmMaterials :White Eggshell Lacquer, Polished Brass, Bronze PatinaApp. weight :12 kgs. / 26.5 lbs.E27 max 40W x 1	Basilica Floor Lamp Inches Dia 23 ⁵ /s in H 68 ⁷ /s in Centimetres Dia 60 cm H 175 cm Materials : Natural Parchment, Bronze Patina, Ivory Linen App. weight : 24.5 kgs. / 54 lbs. E27 max 60W x 1
Ogún Table Lamp FG005444 Inches Dia 9 in H 24 in Centimetres Dia 23 cm H 61 cm Materials : Calcite Amber, Bronze Patina App. weight : 18 kgs. / 39.5 lbs. E27 max 60W x 1	Lucio Floor Lamp Inches Dia 14 ⁵ /8 in H 66 ¹ /8 in Centimetres Dia 37 cm H 168 cm Materials : Bronze Patina, Peking Glass - White Jade App. weight : 55 kgs. / 121.5 lbs. E27 max 60W x 1
Santo Floor Lamp Inches Dia 18 ¹ /8 in H 65 ¹ /8 in Centimetres Dia 46 cm H 165.5 cm Materials : Natural Speckle Shagreen Unpolished, Ivory Linen App. weight : 7 kgs. / 15.5 lbs. E27 Max 60W x 1	York Lanternsa) FG000043b) FG007058InchesW 87/8 inD 87/8 inH 14 3/4 inCentimetresW 22.5 cmD 22.5 cmH 37.5 cmMaterials :Ivory Linen,a) Polished Brassb) Bronze PatinaApp. weight :6 kgs. / 13 lbs.E27 max 40W x 1
Santo Table LampFG004673InchesDia 15 3/4 inH 30 1/8 inCentimetresDia 40 cmH 76.5 cmMaterials :Natural Speckle Shagreen Unpolished, Ivory LinenApp. weight :4 kgs. / 9 lbs.E27 Max 60W x 1	Ruche LanternFG000022InchesW 8 1/8 inD 8 1/8 inH 12 3/4 inCentimetresW 20.5 cmD 20.5 cmH 32.5 cmMaterials :Bronze Patina, Ivory LinenE27 max 25W x 1
Isola Table Lampsa) FG006338b) FG007384InchesDia 19 3/4 inH 26 5/8 inCentimetresDia 50 cmH 67.5 cmMaterials :Ivory Linen,a) Café au lait Parchment - Lacquered, Bronze Patina b) ParchmentApp. weight :13.5 kgs. / 30 lbs.E27 max 60W x1	Cicada Lantern - Electrified FG000016 Inches W 7 ¹ / ₂ in D 7 ¹ / ₂ in H 15 in Centimetres W 19 cm D 19 cm H 38 cm Materials : Peking Glass - White Jade, Bronze Patina App. weight : 8.2 kgs. / 18 lbs. E27 max 40W x 1
Aphrodite Bedside LampFG003692InchesDia 11 5/8 inH 15 1/8 inCentimetresDia 29.5 cmH 38.5 cmMaterials :Natural Speckle Shagreen, Bronze Patina, Ivory LinenApp. weight :4.5 kgs. / 10 lbs.E14 max 40W x 1	Cicada Lantern - CandleFG000058InchesW 7 1/2 inD 7 1/2 inH 11 inCentimetresW 19 cmD 19 cmH 28 cmMaterials :Peking Glass - White Jade, Bronze PatinaApp. weight :7.5 kgs. / 16.5 lbs.
Aphrodite Table LampFG003691InchesDia 19³/4 inH 26³/8 inCentimetresDia 50 cmH 67 cmMaterials :Natural Speckle Shagreen, Bronze Patina, Ivory LinenApp. weight :13 kgs. / 28.5 lbs.E27 max 60W x 1	Moon Globe LanternFG000036InchesDia 12 3/8 inH 17 1/8 inCentimetresDia 31.5 cmH 43.5 cmMaterials :Peking Glass - White Jade, Bronze PatinaApp. weight :9 kgs. / 20 lbs.E27 max 40W x 1

Moon Fac Inches Centimetr Materials App. weig	: Peking Glass - White Jade, Bronze Patina	FG000044 E27 max 40W x 1	Geo Table Lamps Inches Centimetres Materials : App. weight :	a) FG00 W 24 ³ / ₄ in D 24 ³ / ₄ W 63 cm D 63 cm Ivory Parchment, Bronze Patinc a) Natural Chocolate Shagree 6 kgs. / 13 lbs.	in H 19 ³ /4 in n H 50 cm a, Gold Leaf
Quilted To Inches Centimetr Materials App. weig	Dia 18 ¼ in H 26 in es Dia 46 cm H 66 cm : Bronze Patina, Ivory Linen	FG000015 E27 max 60W x 1	Cornice Table Lamp Inches Centimetres Materials : App. weight :	Dia 16 ¹ / ₈ in H 20 ⁷ / ₈ Dia 41 cm H 53 cm	in
Otto Table Inches Centimetr Materials App. weig	Dia 16 ¹ / ₈ in H 25 ⁵ / ₈ in es Dia 41 cm H 65 cm : Ivory Linen, b) Louro Preto Wood, Bronze Patina	c) FG003695 a) Natural Distress Shagreen c) Natural Parchment E27 max 60W x 1	Stem Table Lamps Inches	a) FG005064 b) FG00 d) FG007572 e) FG00 g) FG007383 h) FG00 j) FG007569 k) FG00 W 5 ¹ / ₂ in D 5 ¹ / ₂ in	7573 f) FG007574 7382 i) FG007570 7571 l) FG007433
Aquifer To Inches Centimetr Materials App. weig	Dia 18 1/8 inH 27 3/8 inesDia 46 cmH 69.5 cm:Bronze Patina, Ivory Linen	FG000038 E27 max 60W x 1	Centimetres Materials :	W 14 cm D 14 cm Bronze Patina, Gold Leaf, Bronze Patina, Silver Leaf, Polished Steel, Gold Leaf,	a) Burnished Metal Straw b) Ebony Straw c) Natural Chocolate Shagreen d) Burnished Metal Straw e) Ebony Straw f) Natural Chocolate Shagreen g) Burnished Metal Straw
Castries T Inches Centimetr Materials App. weig	: Ivory Linen, a) Polished Brass	b) FG007054 b) Bronze Patina E27 max 60W x 1	App. weight :	Polished Steel, Silver Leaf, 1.6 kgs. / 3.5 lbs.	h) Natural Speckle Shagreen i) Natural Parchment j) Burnished Metal Straw k) Natural Speckle Shagreen I) Natural Parchment E14 max 25W x 1
Totem Tab Inches Centimetr Materials App. wei	Dia 19 3/8 inH 29 7/8 inesDia 50 cmH 76 cm:Burnt Ash, Patinated Brass, Ivory Linen	FG000040 E27 max 60W x 1	Fondre Table Lamp Inches Centimetres Materials : App. weight :	Dia 8 ¹ /8 in H 20 ⁵ /8 Dia 20.5 cm H 52.5 d Ivory Over Ivory Shagreen, Ivo 2.5 kgs. / 5.5 lbs.	cm
Inlet Table Inches Centimetr Materials App. wei	W 17 ¹ / ₂ in D 11 ³ / ₈ in es W 44.5 cm D 29 cm : Bronze Patina, Ivory Linen, a) Nature b) Beechwood Straw c) Ebony	c) FG007055 H 19 ¹ /4 in H 49 cm al Speckle Shagreen ^r Straw E27 max 40W x 2	Globe Table Lamp Inches Centimetres Materials : App. weight :	Dia 16 ¹ /8 in H 19 ¹ /8 Dia 41 cm H 48.5 d Natural Speckle Shagreen, Bro 9.6 kgs. / 21 lbs.	cm

	Moulin Floor LampFG000021InchesDia 28 ³/4 inH 72 ¹/4 inCentimetresDia 73 cmH 183.5 cmMaterials :Bronze Patina, Gold Leaf, Ivory Linen	Yemanyá Wall Sconce FG005446 Inches Dia 15 in D 7 5/8 in Centimetres Dia 38 cm D 19.5 cm Materials : Gold Leaf, Bronze Patina
	App. weight :34 kgs. / 75 lbs.E27 max 60W x 2	App. weight : 10 kgs. / 22 lbs. E14 max 40W x 2
	Milonga Floor LampFG000037InchesDia 27 1/2 inH 69 7/8 inCentimetresDia 70 cmH 177.5 cmMaterials :Bronze Patina, Mercury Gold Leaf, Ivory LinenApp. weight :37 kgs. / 81.5 lbs.E27 max 60W x 1	Aloe Wall Sconcea) FG006339 - Leftb) FG006340 - RightInchesW 9 ⁵ /8 inH 13 ³ /4 inD 5 ³ /4 inCentimetresW 24.5 cmH 35 cmD 14.5 cmMaterial :PlasterApp. weight :3 kgs. / 7 lbs.E 14 max 40W x 1
	Lithe Uplight FG000018 Inches Dia 111/4 in H 691/8 in Centimetres Dia 28.5 cm H 175.5 cm Materials : Bronze Patina, Gold Leaf	Isthmus Sconces a) FG004675 b) FG007060 Inches W 13 in H 8 ⁷ / ₈ in D 6 ¹ / ₄ in Centimetres W 33 cm H 22.5 cm D 16 cm Materials : Gold Leaf, a) Natural Parchment b) Pepper Grey Parchment App. weight : 1.5 kgs. / 3.5 lbs. E14 max 40W x 1
	App. weight : 14 kgs. / 31 lbs. E27 Max 60W x 1	Mentawai Sconces a) FG004676 b) FG007385 Inches W 8 ¹ / ₄ in H 15 ¹ / ₂ in D 4 ¹ / ₈ in
	Carapace UplightFG000011InchesDia 11 inH 72 inCentimetresDia 28 cmH 183 cm	Centimetres W 21 cm H 39.5 cm D 10.5 cm Material : Polished Brass, a) Bronze Patina b) White Bronze App. weight : 5 kgs. / 11 lbs. E14 max 40W x 2
	Material : Bronze Patina App. weight : 45 kgs. / 99 lbs. E27 Max 60W x 1	Canoas Sconces a) FG000123 b) FG007386 Inches W 11 ³ / ₄ in H 6 ¹ / ₈ in D 6 ¹ / ₂ in Centimetres W 30 cm H 15.5 cm D 16.5 cm Materials : Gold Leaf, a) Bronze Patina b) White Bronze
	Torta Lantern FG006335 Inches Dia 16 in H 44 ³ /4 in	App. weight : 3.2 kgs. / 7 lbs. E14 max 25W x 1
	CentimetresDia 40.5 cmH 113.5 cmMaterials :Papier Sauvage, Bronze Patina, Polished SteelApp. weight :11 kgs. / 24.5 lbs.E27 max 60W x1	Folly Sconce FG000017 Inches W 10 ⁵ / ₈ in H 23 ¹ / ₄ in D 4 ³ / ₈ in Centimetres W 27 cm H 59 cm D 11 cm Materials : Antique Gold, Bronze Patina E14 cm 25W(-1)
	Woven Orb Lanterns - Large a) FG000009 Electrified b) FG000487 Portable	App. weight : 4.5 kgs. / 10 lbs. E14 max 25W x 1
Inches Dia 22 ¹ / ₂ in H 30 ¹ / ₂ in Centimetres Dia 57 cm H 77.5 cm Materials : Copper, Fibreglass Dome App. weight : 9 kgs. / 20 lbs. a) E27 max 60 W x	Centimetres Dia 57 cm H 77.5 cm Materials : Copper, Fibreglass Dome	Marquis Sconces a) FG000020 b) FG005485 c) FG007387 Inches W 7 ¹ / ₄ in H 20 ⁵ / ₈ in D 4 ³ / ₄ in Centimetres W 18.5 cm H 52.5 cm D 12 cm Materials : Polished Brass, b) Silvered Bronze a) Bronze Patina c) White Bronze App. weight : 4.5 kgs. / 10 lbs. E14 max 25W x 2
	Woven Orb Lanterns - Smalla) FG000010 Electrifiedb) FG000488 PortableInchesDia 15 ³/8 inH 21 7/8 inCentimetresDia 39 cmMaterials :Copper, Fibreglass DomeApp. weight :5.5 kgs. / 12 lbs.a) E27 max 60 W x 1b) Re-chargeable LED Lantern	Hourglass Sconce Hourglass Sconce Inches W 8 ¹ / ₄ in H 17 ³ / ₈ in D 4 ³ / ₈ in D 4 ³ / ₈ in Centimetres W 21 cm H 44 cm D 11 cm Materials : Gold Leaf, Bronze Patina App. weight : 4.2 kgs. / 9.5 lbs. E14 max 25W x 2

Lacuna Sconce Inches Centimetres Materials : App. weight :	W 9 ¹ /2 in W 24 cm Polished Brass, Gold 5.5 kgs. / 12 lbs.	H 16 ¹ /8 in H 41 cm Leaf, Bronze Patina	FG000034 D 4 ³ / ₄ in D 12 cm E14 max 25W x 4
Archer Sconces Inches Centimetres Materials : App. weight :	a) FG005062 W 5 ³ / ₄ in W 14.5 cm Bronze Patina, Gold b) Ebony Straw 3.4 kgs. / 7.5 lbs.		c) FG000028 D 8 ¹ / ₂ in D 21.5 cm ed Metal Straw Chocolate Shagreen E14 max 25W x 1
Labellum Wall Scond Inches Centimetres Materials : App. weight :	ce W 15 ¹ /2 in W 39.5 cm Gold Leaf, Bronze Pc 13.5 kgs. / 30 lbs.	H 28 in H 71 cm atina	FG000027 D 11 in D 28 cm E14 max 25W x 1
a) Cupola Ceiling D Inches Centimetres b) Cupola Ceiling U Inches Centimetres Materials : App. weight :	W 14 ³ / ₈ in W 36.5 cm plight W 14 ³ / ₈ in W 36.5 cm White Eggshell Lacqu	H 87 in H 221 cm H 87 in H 221 cm uer, Bronze Patina, Po b) 15 kgs. / 33 lbs.	
Folly Gesso Ceiling Inches Centimetres Materials : App. weight :	Dia 23 ³ /8 in	H 35 ⁷ /8 in H 91 cm	
Goya Torchere Inches Centimetres Materials : App. weight :	Dia 15 ¹ /2 in Dia 39.5 cm Bronze Patina, Polish 16 kgs. / 35.5 lbs.	H 45 ¹ /4 in H 115 cm Jed Brass	FG005435
Scarab Candle Sco Inches Centimetres Materials : App. weight :	nce - Tall W 6 ⁷ /8 in W 17.5 cm Beetle Wing, Burnish 2 kgs. / 4.5 lbs.	H 18 ¹ /2 in H 47 cm ned Brass	FG005436 D 4 ¹ / ₂ in D 11.5 cm
Scarab Candle Sco Inches Centimetres Materials : App. weight :	nce - Wide W 9 ⁷ /8 in W 25 cm Beetle Wing, Burnish 1.1 kgs. / 2.5 lbs.	H 6 ¹ /2 in H 16.5 cm ned Brass	FG005437 D 3 in D 7.5 cm

Shagreen






Natural Chocolate



Natural Distress

Natural Chocolate - Lacquered

MICA



Deep Amber

Pewter

Material swatches shown here are for reference only. If you wish to request any item in a material, colour or finish that is different from that shown on its catalogue page, please obtain a quotation for customisation from our Trade Sales team.








Charcoal Grey



lvory Over lvory





Mixed Mica

PARCHMENT



lvory









Natural - Lacquered



Café Au Lait - Lacquered

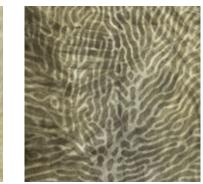
Shibori Tie-Dye

Reef Coral



Cocoa - Lacquered

Leaf Green



Deep Coral



Azur





Beechwood

Bronze











Burnished Metal







Deep Blue Prism



Ebony



Deep Blue (Swatch on request)



Mercury Gold



Natural Prism

STRAW MARQUETRY



Daybreak Ombré





Burnt Coral Ombré



Burnished Woven



Autumn Embers


Dusk Ombré



Flax Embers



Burnished Metal





Ebony

С



Ebony Embers



Cigar

LACQUER, EGGSHELL & GESSO




White Eggshell

lvory

Lacquered Eggshell

Lapis





Red Moon

BEETLE WING



Beetle Wing

HORN



Natural Horn







Tundra



Turquoise



WOOD



Figured Sycamore



Bamboo



Grey Oak



French Oak





Fumed Larch



Mahogany



Wenge

Walnut



Black Oak



Louro Preto



Black Walnut

WOOD



Grey Ash

Koto





STONE




Rock Crystal



Onyx Marble

Calcite - Amber



Black Marble





Dark Cherry, Grooves





Calcite - Natural







Bronze Patina



Polished Brass



Burnished Brass



Patinated Brass, Grooves



Patinated Brass, Droplets



Bronze Black



Brushed Amber Steel

Dark Bronze Steel



Silvered Bronze



Lacquered Natural Brass



White Bronze

FABRIC & LEATHER

Camel Woven



Cement Woven

Jacquard



Ecru Woven



Midnight Blue Velvet





Lie de Vin Nappa Leather

Embossed Leather





Espresso Woven



Grey Velvet



Cocoa Chenille





Papier Sauvage



Accessories

Since 2000 Alexander Lamont has made striking organic and sculptural accessories. Please visit our website for our collection of objects, vessels, boxes, trays and other exquisite smaller items. Made by hand and lavished with our signature materials, these pieces are the ones we touch and remember; the treasures that adorn the room.

alexanderlamont.com









Credits

Photography : Boonyakorn Pulsri Zac & Zac John Hennequin Yuna Yagi Marc Schultz Stylist : Naomi Daimaru

All rights reserved. No part of this publication may be reproduced in any form or any means without prior permission in writing from Alexander Lamont Limited © Alexander Lamont Limited

